#### STATE BOARD OF EDUCATION Action Item

July 20, 2016

#### **SUBJECT:** Review of Turnaround Option Plans for School District of Broward County

#### PROPOSED BOARD ACTION

Consideration of Turnaround Option Plans for Approval

#### **AUTHORITY FOR STATE BOARD ACTION**

Section 1008.33, Florida Statutes

#### EXECUTIVE SUMMARY

Broward has eight schools that require a new turnaround plan:

- Broward Estates Elementary School
- Dr. Martin Luther King Montessori Academy
- Lauderhill 6-12
- Pompano Beach Elementary School
- Rock Island Elementary School
- Royal Palm Elementary School
- Tedder Elementary School
- Westwood Heights Elementary School

**Supporting Documentation Included:** School Data Profiles. TOP Addendums (where relevant) and 2016-17 Turnaround Option Plans (under separate cover).

**Invited Presenters:** Robert Runcie, Superintendent, Broward County Public Schools; Dr. Rosalind Osgood, School Board Chair; Hershel Lyons, Chancellor, K-12 Public Schools; and Gayle Sitter, Regional Executive Director, Bureau of School Improvement

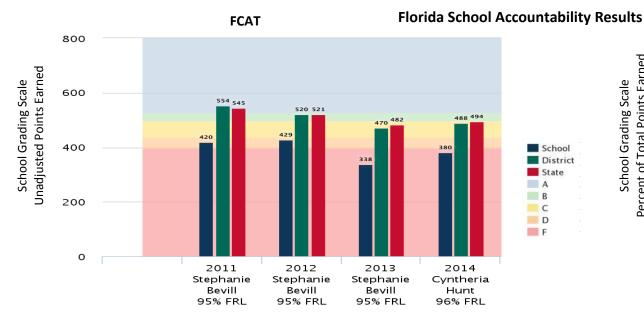


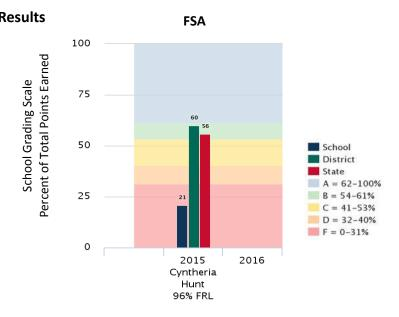
### **BROWARD ESTATES ELEMENTARY SCHOOL**

**Implementing Year 3** 

	2011	2012	2013	2014	2015 Baseline	2016
School Grade	D	D	F	F	F	D
Percent Points Earned	53%	54%	42%	48%	21%	33%

C





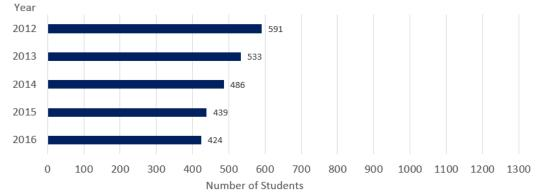
### 2015-16 School Information

Principal Cyntheria Hunt (3 years in position per MSID)

School Number: 0501 Grades Served: PreK-5 Magnet Status: Magnet School - Foreign Language

Percent of Economically Disadvantaged Students: 95.3% Percent of Minority Students: 100.0% Percent of English Language Learners: 6.4%

Percent of Students with Disabilities: 9.9%





# DR. MARTIN LUTHER KING MONTESSORI ACADEMY

Imple	ementing	Year 2
-------	----------	--------

School

State A

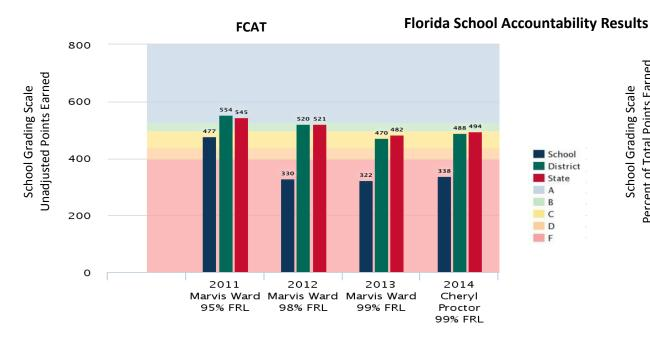
B C

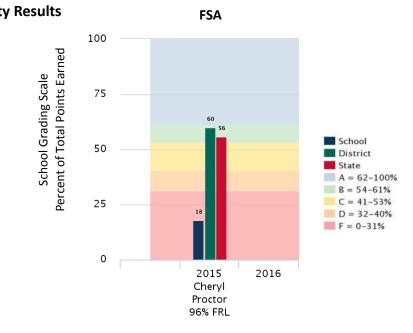
D

F

District

	2011	2012	2013	2014	2015 Baseline	2016
School Grade	С	D	F	F	F	D
Percent Points Earned	60%	41%	40%	42%	18%	33%



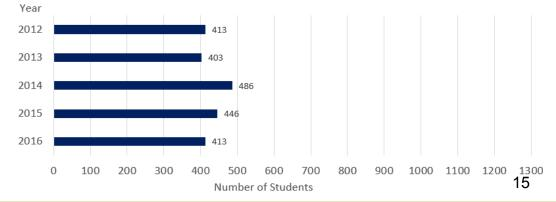


### 2015-16 School Information

Principal Cheryl Proctor (3 years in position per MSID)

School Number: 1611 Grades Served: PreK-5 Magnet Status: Not Applicable

Percent of Economically Disadvantaged Students: 96.1% Percent of Minority Students: 100.0% Percent of English Language Learners: 5.3% Percent of Students with Disabilities: 14.0%





### **LAUDERHILL 6-12**

**Implementing Year 3** 

School

District

State

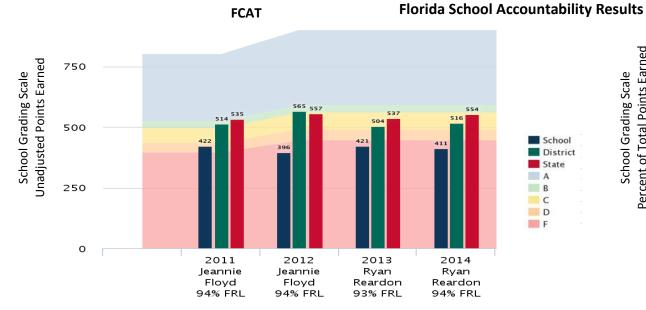
A

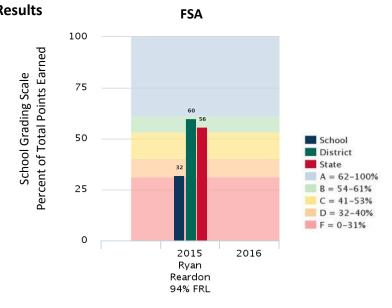
B C

D

F

	2011	2012	2013	2014	2015 Baseline	2016
School Grade	D	F	F	F	D	D
Percent Points Earned	53%	44%	47%	46%	32%	40%





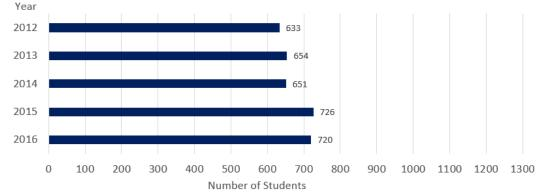
### 2015-16 School Information

Principal Ryan Reardon (3 years in position per MSID)

School Number: 1391 Grades Served: 6-9

Magnet Status: Magnet School - Science/Math

Percent of Economically Disadvantaged Students: 89.7% Percent of Minority Students: 98.4% Percent of English Language Learners: 10.0% Percent of Students with Disabilities: 10.0%

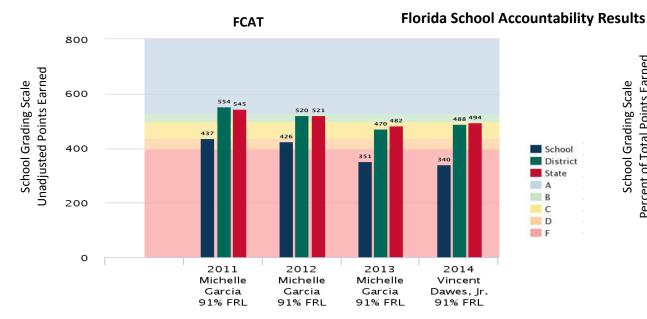


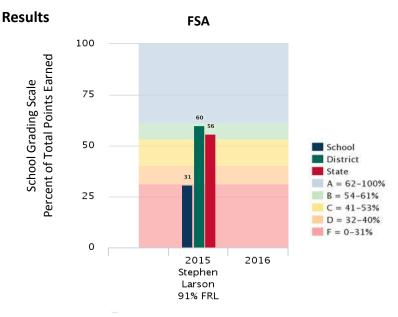


### POMPANO BEACH ELEMENTARY SCHOOL

**Implementing Year 2** 

	2011	2012	2013	2014	2015 Baseline	2016
School Grade	С	D	F	F	F	D
Percent Points Earned	55%	53%	44%	43%	31%	32%



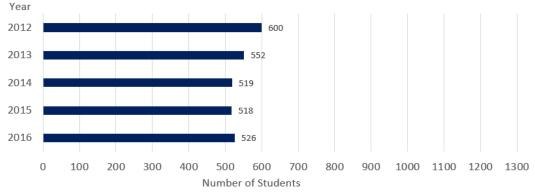


### 2015-16 School Information

Principal Stephen Larson (2 years in position per MSID)

School Number: 0751 Grades Served: PreK-5 Magnet Status: Not Applicable

Percent of Economically Disadvantaged Students: 91.8% Percent of Minority Students: 89.2% Percent of English Language Learners: 18.6% Percent of Students with Disabilities: 14.1%

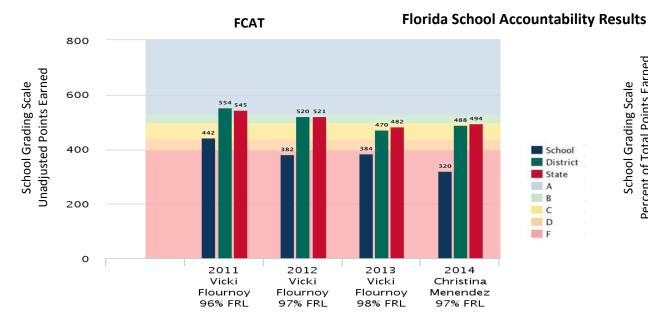




### **ROCK ISLAND ELEMENTARY SCHOOL**

**Implementing Year 2** 

	2011	2012	2013	2014	2015 Baseline	2016
School Grade	С	D	F	F	F	D
Percent Points Earned	55%	48%	48%	40%	25%	39%



#### 100 Percent of Total Points Earned School Grading Scale 75 50 School District State A = 62 - 100%25 25 = 54-61% C = 41 - 53%D = 32 - 40%F = 0-31% 0 2015 2016 Stephen Decotis 97% FRL

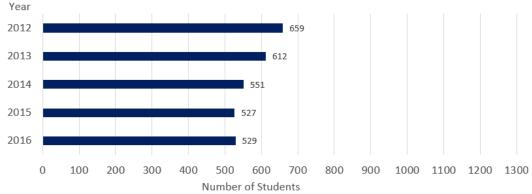
FSA

### 2015-16 School Information

Principal Stephen Decotis (1 year in position per MSID)

School Number: 3701 Grades Served: PreK-5 Magnet Status: Not Applicable

Percent of Economically Disadvantaged Students: 98.1% Percent of Minority Students: 100.0% Percent of English Language Learners: 7.9% Percent of Students with Disabilities: 14.6%





### **ROYAL PALM ELEMENTARY SCHOOL**

**Implementing Year 3** 

	2011	2012	2013	2014	2015 Baseline	2016
School Grade	D	D	F	F	F	D
Percent Points Earned	53%	50%	45%	46%	26%	33%

School

District State

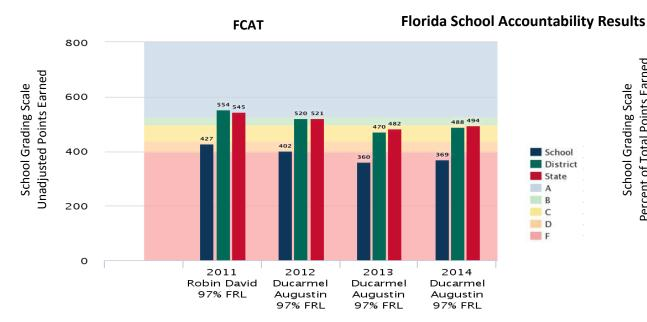
A

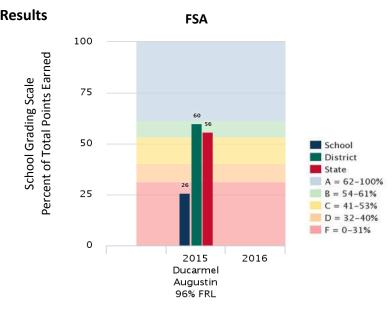
B

D

F

C



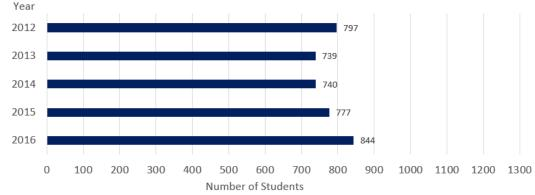


### 2015-16 School Information

Principal Ducarmel Augustin (5 years in position per MSID)

School Number: 1851 Grades Served: PreK-5 Magnet Status: Not Applicable

Percent of Economically Disadvantaged Students: 94.9% Percent of Minority Students: 100.0% Percent of English Language Learners: 16.4% Percent of Students with Disabilities: 11.7%





### **TEDDER ELEMENTARY SCHOOL**

**Implementing Year 2** 

	2011	2012	2013	2014	2015 Baseline	2016
School Grade	С	D	D	D	D	D
Percent Points Earned	57%	52%	51%	52%	36%	38%

School District

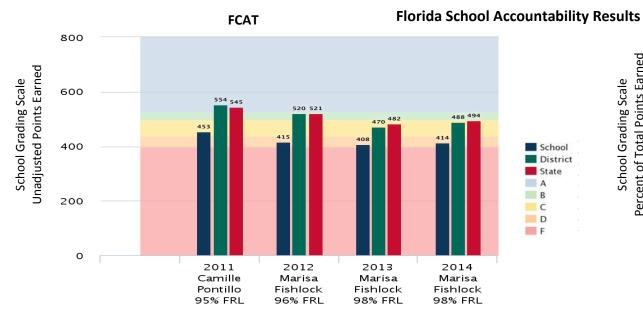
State A

B

D

F

C

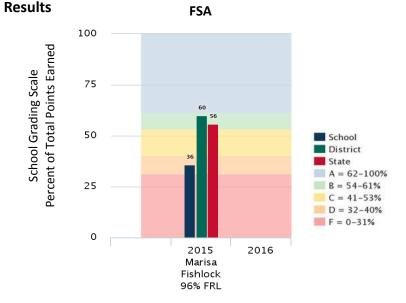


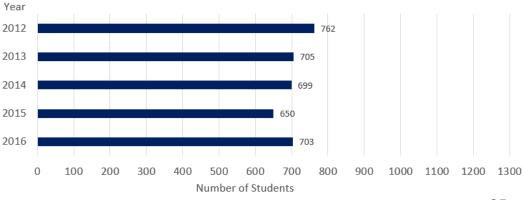
### 2015-16 School Information

Principal Marisa Fishlock (5 years in position per MSID)

School Number: 0571 Grades Served: PreK-5 Magnet Status: Not Applicable

Percent of Economically Disadvantaged Students: 92.6% Percent of Minority Students: 96.4% Percent of English Language Learners: 42.7% Percent of Students with Disabilities: 12.1%







# WESTWOOD HEIGHTS ELEMENTARY SCHOOL

**Implementing Year 2** 

School

State

A

B

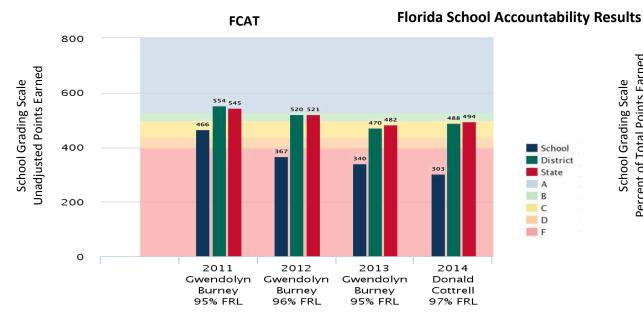
D

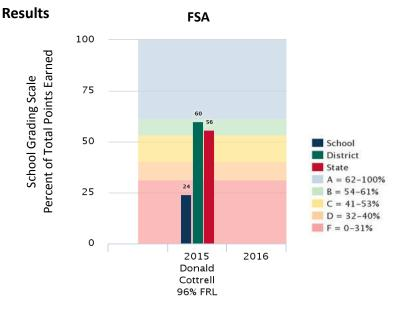
F

C

District

	2011	2012	2013	2014	2015 Baseline	2016
School Grade	С	D	F	F	F	D
Percent Points Earned	58%	46%	43%	38%	24%	38%





### 2015-16 School Information

Principal Donald Cottrell (3 years in position per MSID)

School Number: 0631 Grades Served: PreK-5 Magnet Status: Not Applicable

Percent of Economically Disadvantaged Students: 95.7% Percent of Minority Students: 100.0% Percent of English Language Learners: 12.2% Percent of Students with Disabilities: 14.2%

