# STATE BOARD OF EDUCATION Action Item

July 21, 2016

**SUBJECT:** Review of Turnaround Option Plans for School District of Miami-Dade County

#### **PROPOSED BOARD ACTION**

Consideration of Turnaround Option Plans for Approval

#### **AUTHORITY FOR STATE BOARD ACTION**

Section 1008.33, Florida Statutes

#### **EXECUTIVE SUMMARY**

Miami-Dade has three schools that require a new turnaround plan:

- Carol City Middle School
- Liberty City Elementary School
- Poinciana Park Elementary School

**Supporting Documentation Included:** School Data Profiles. TOP Addendums (where relevant) and 2016-17 Turnaround Option Plans (under separate cover).

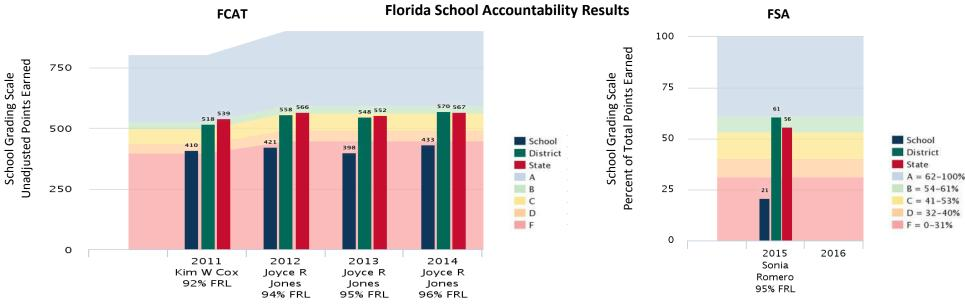


District: 13 Miami-Dade Superintendent Alberto Carvalho DA Region 5 Executive Director Gayle Sitter

## **CAROL CITY MIDDLE SCHOOL**

# **Implementing Year 3**

	2011	2012	2013	2014	2015 Baseline	2016
School Grade	D	F	F	F	F	F
Percent Points Earned	51%	47%	44%	48%	21%	31%



#### 2015-16 School Information

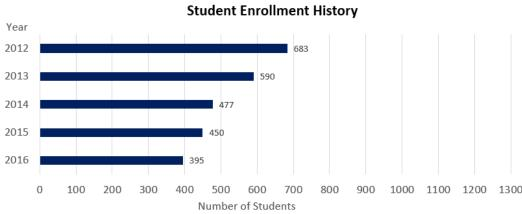
Principal Sonia Romero (2 years in position per MSID)

School Number: 6051 Grades Served: 6-8

Magnet Status: Not Applicable

Percent of Economically Disadvantaged Students: 96.2%

Percent of Minority Students: 100.0% Percent of English Language Learners: 5.6% Percent of Students with Disabilities: 16.5%



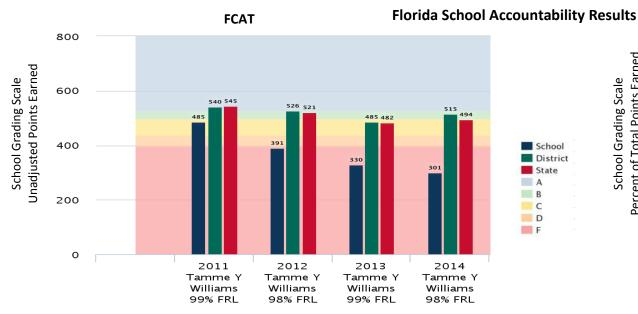


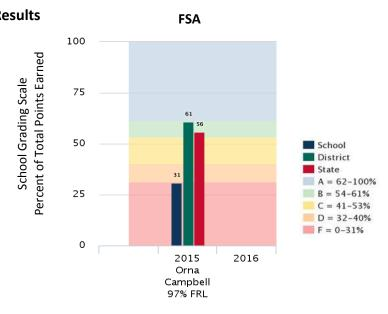
District: 13 Miami-Dade Superintendent Alberto Carvalho DA Region 5 Executive Director Gayle Sitter

## LIBERTY CITY ELEMENTARY SCHOOL

### **Implementing Year 2**

	2011	2012	2013	2014	2015 Baseline	2016
School Grade	С	D	F	F	F	D
Percent Points Earned	61%	49%	41%	38%	31%	34%





#### 2015-16 School Information

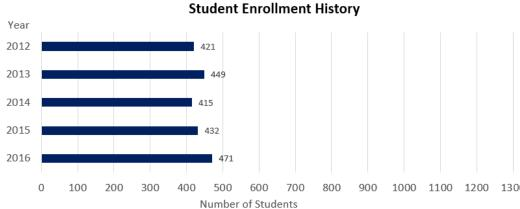
Principal Orna Campbell (2 years in position per MSID)

School Number: 2981 Grades Served: PreK-5

Magnet Status: Not Applicable

Percent of Economically Disadvantaged Students: 97.0%

Percent of Minority Students: 100.0% Percent of English Language Learners: 4.9% Percent of Students with Disabilities: 5.3%



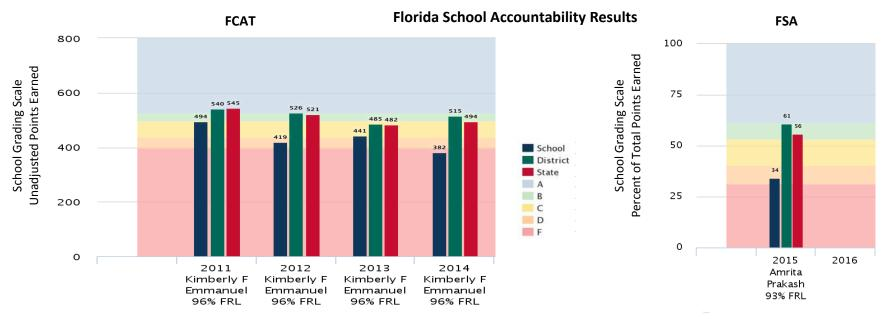


District: 13 Miami-Dade Superintendent Alberto Carvalho DA Region 5 Executive Director Gayle Sitter

### POINCIANA PARK ELEMENTARY SCHOOL

# **Implementing Year 2**

	2011	2012	2013	2014	2015 Baseline	2016
School Grade	С	D	D	F	D	F
Percent Points Earned	62%	52%	55%	48%	34%	31%



#### 2015-16 School Information

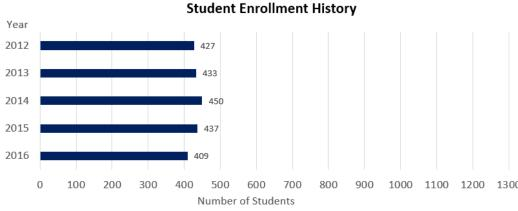
Principal Amrita Prakash (2 years in position per MSID)

School Number: 4501 Grades Served: PreK-5

Magnet Status: Not Applicable

Percent of Economically Disadvantaged Students: 93.8%

Percent of Minority Students: 100.0% Percent of English Language Learners: 4.9% Percent of Students with Disabilities: 23.9%



School

District

A = 62-100%

B = 54-61%

C = 41-53%

D = 32-40%

F = 0-31%