#### STATE BOARD OF EDUCATION Action Item

July 20, 2016

#### **SUBJECT:** Review of Turnaround Option Plans for School District of Hillsborough County

#### PROPOSED BOARD ACTION

Consideration of Turnaround Option Plans for Approval

#### **AUTHORITY FOR STATE BOARD ACTION**

Section 1008.33, Florida Statutes

#### EXECUTIVE SUMMARY

Hillsborough has six schools that require a new turnaround plan:

- Gibsonton Elementary School
- Lockhart Elementary Magnet School
- Memorial Middle School
- Mort Elementary School
- Potter Elementary School
- Van Buren Middle School

**Supporting Documentation Included:** School Data Profiles. TOP Addendums (where relevant) and 2016-17 Turnaround Option Plans (under separate cover).

**Invited Presenters:** Jeff Eakins, Superintendent, Hillsborough County Public Schools; April Griffin, School Board Chair; Hershel Lyons, Chancellor, K-12 Public Schools; and Jim Browder, Regional Executive Director, Bureau of School Improvement



# **GIBSONTON ELEMENTARY SCHOOL**

**Implementing Year 2** 

	2011	2012	2013	2014	2015 Baseline	2016
School Grade	С	D	D	D	D	D
Percent Points Earned	59%	51%	54%	50%	36%	38%

School

District State

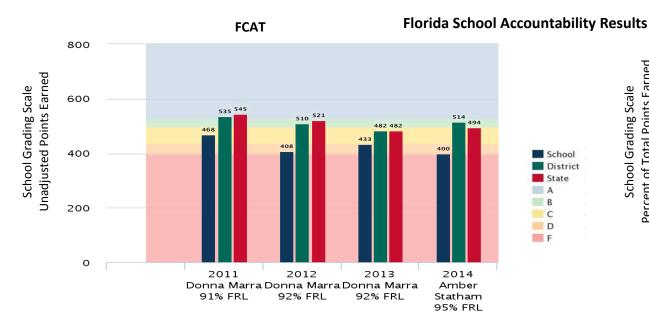
A

B

D

F

C



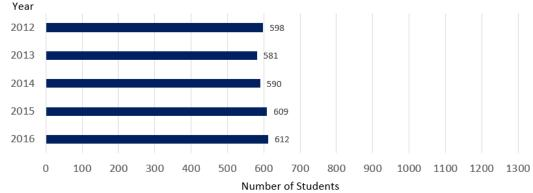
#### FSA 100 Percent of Total Points Earned School Grading Scale 75 62 50 School District State A = 62 - 100%25 = 54-61% C = 41 - 53%D = 32 - 40%F = 0-31% 0 2015 2016 Amber Statham 95% FRL

### 2015-16 School Information

Principal Amber Statham (3 years in position per MSID)

School Number: 1601 Grades Served: PreK-5 Magnet Status: Not Applicable

Percent of Economically Disadvantaged Students: 93.5% Percent of Minority Students: 61.0% Percent of English Language Learners: 27.6% Percent of Students with Disabilities: 18.3%



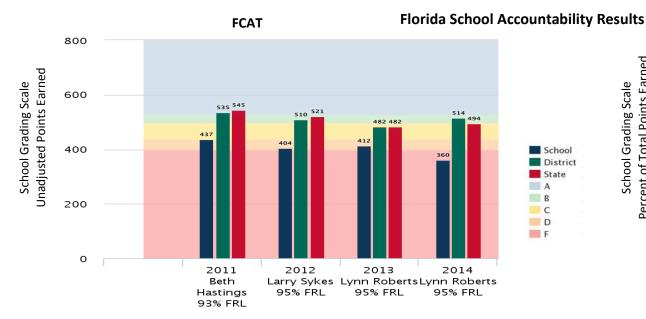


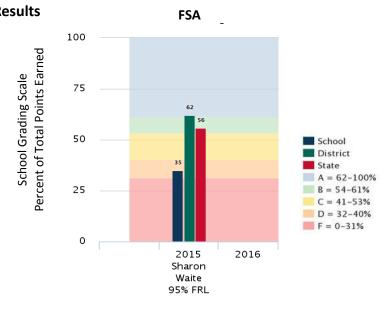
# LOCKHART ELEMENTARY MAGNET SCHOOL

**Implementing Year 3** 

	2011	2012	2013	2014	2015 Baseline	2016
School Grade	D	D	D	F	D	D
Percent Points Earned	55%	51%	52%	45%	35%	36%

C



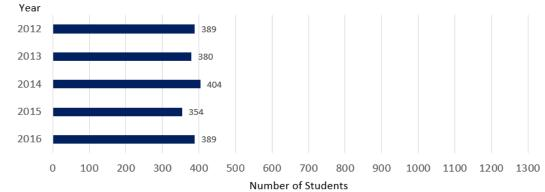


### 2015-16 School Information

Principal Sharon Waite (2 year in position per MSID)

School Number: 0962 Grades Served: PreK-5 Magnet Status: Magnet School - Science/Math

Percent of Economically Disadvantaged Students: 91.5% Percent of Minority Students: 92.9% Percent of English Language Learners: 12.9% Percent of Students with Disabilities: 21.9%

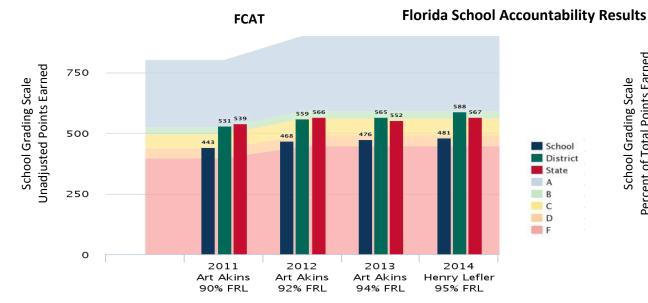


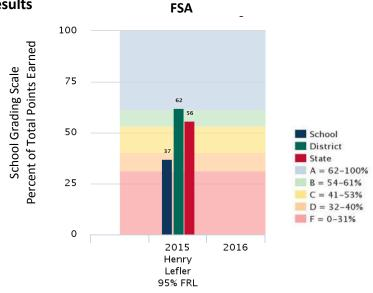


## **MEMORIAL MIDDLE SCHOOL**

**Implementing Year 2** 

	2011	2012	2013	2014	2015 Baseline	2016
School Grade	С	D	D	D	D	D
Percent Points Earned	55%	52%	53%	53%	37%	38%



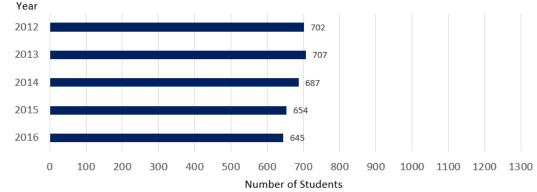


### 2015-16 School Information

Principal Henry Lefler (3 years in position per MSID)

School Number: 2882 Grades Served: 6-8 Magnet Status: Not Applicable

Percent of Economically Disadvantaged Students: 92.9% Percent of Minority Students: 91.0% Percent of English Language Learners: 36.0% Percent of Students with Disabilities: 13.8%

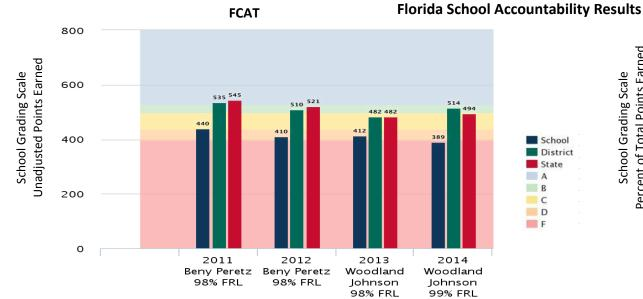




## **MORT ELEMENTARY SCHOOL**

**Implementing Year 2** 

	2011	2012	2013	2014	2015 Baseline	2016
School Grade	С	D	D	F	D	D
Percent Points Earned	55%	51%	52%	49%	34%	32%

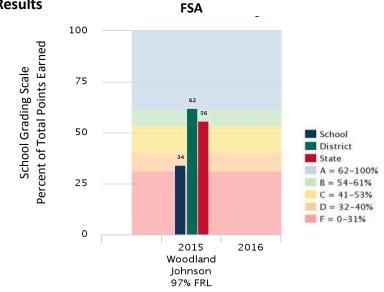




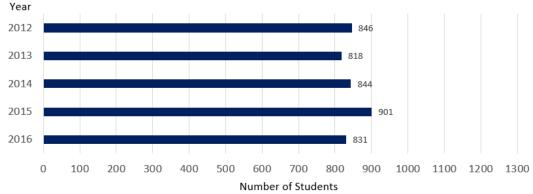
Principal Woodland Johnson (4 years in position per MSID)

School Number: 3121 Grades Served: PreK-5 Magnet Status: Not Applicable

Percent of Economically Disadvantaged Students: 93.7% Percent of Minority Students: 86.8% Percent of English Language Learners: 34.9% Percent of Students with Disabilities: 14.3%





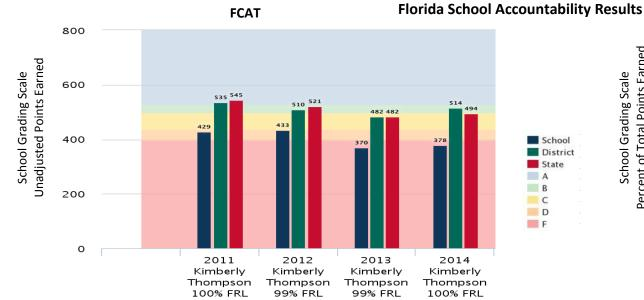


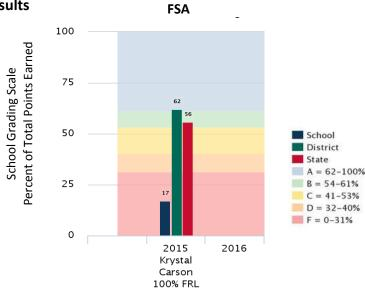


# POTTER ELEMENTARY SCHOOL

**Implementing Year 3** 

	2011	2012	2013	2014	2015 Baseline	2016
School Grade	D	D	F	F	F	F
Percent Points Earned	54%	54%	46%	47%	17%	28%



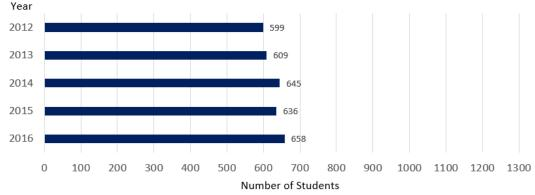


### 2015-16 School Information

Principal Krystal Carson (2 years in position per MSID)

School Number: 3521 Grades Served: PreK-5 Magnet Status: Not Applicable

Percent of Economically Disadvantaged Students: 98.6% Percent of Minority Students: 98.2% Percent of English Language Learners: 3.5% Percent of Students with Disabilities: 16.2%

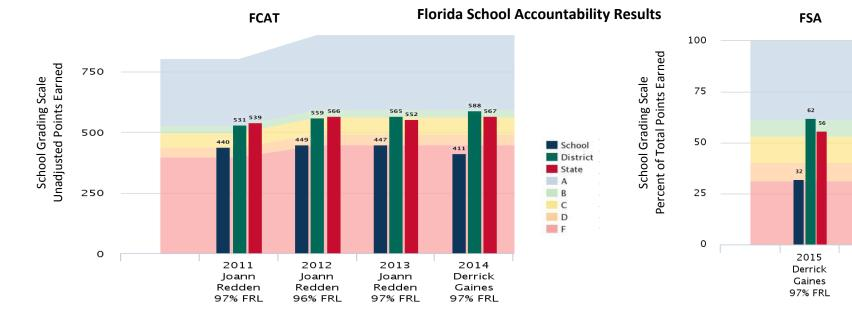




## VAN BUREN MIDDLE SCHOOL

**Implementing Year 2** 

	2011	2012	2013	2014	2015 Baseline	2016
School Grade	С	D	D	F	D	D
Percent Points Earned	55%	50%	50%	46%	32%	39%

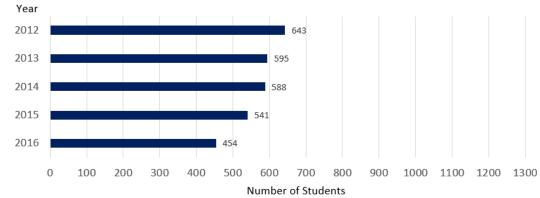


2015-16 School Information

Principal Derrick Gaines (3 years in position per MSID)

School Number: 0682 Grades Served: 6-8 Magnet Status: Not Applicable

Percent of Economically Disadvantaged Students: 96.3% Percent of Minority Students: 94.2% Percent of English Language Learners: 8.1% Percent of Students with Disabilities: 21.6% Student Enrollment History



School

District

A = 62 - 100%

B = 54 - 61%

C = 41 - 53%

D = 32 - 40%

F = 0-31%

2016

State