STATE BOARD OF EDUCATION Action Item

July 20, 2016

SUBJECT: Review of Turnaround Option Plans for School District of Pinellas County

PROPOSED BOARD ACTION

Consideration of Turnaround Option Plans for Approval

AUTHORITY FOR STATE BOARD ACTION

Section 1008.33, Florida Statutes

EXECUTIVE SUMMARY

Pinellas has five schools that require a new turnaround plan:

- Azalea Middle School
- Campbell Park Elementary School
- Fairmount Park Elementary School
- High Point Elementary School
- Melrose Elementary School

Supporting Documentation Included: School Data Profiles. TOP Addendums (where relevant) and 2016-17 Turnaround Option Plans (under separate cover).

Invited Presenters: Michael Grego, Superintendent, Pinellas County Public Schools; Peggy O'Shea, School Board Chair; Hershel Lyons, Chancellor, K-12 Public Schools; and Jim Browder, Regional Executive Director, Bureau of School Improvement

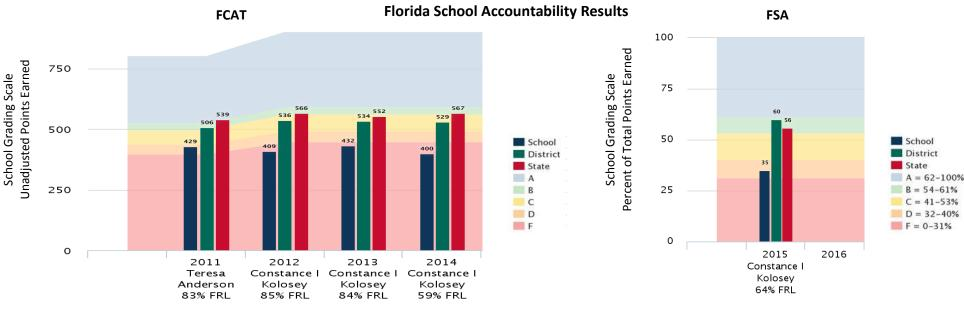


DA Region 4 Executive Director Jim Browder

AZALEA MIDDLE SCHOOL

Implementing Year 3

	2011	2012	2013	2014	2015 Baseline	2016
School Grade	D	F	F	F	D	D
Percent Points Earned	54%	45%	48%	44%	35%	35%



2015-16 School Information

Principal Constance Kolosey (5 years in position per MSID)

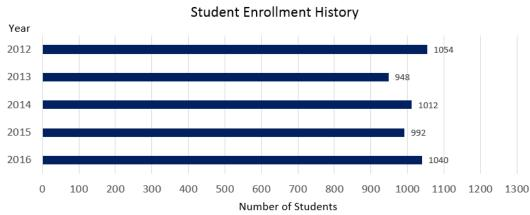
School Number: 0121 Grades Served: 6-8

Magnet Status: Magnet Program - Science/Math

Percent of Economically Disadvantaged Students: 70.5%

Percent of Minority Students: 63.3%

Percent of English Language Learners: 2.8% Percent of Students with Disabilities: 11.2%



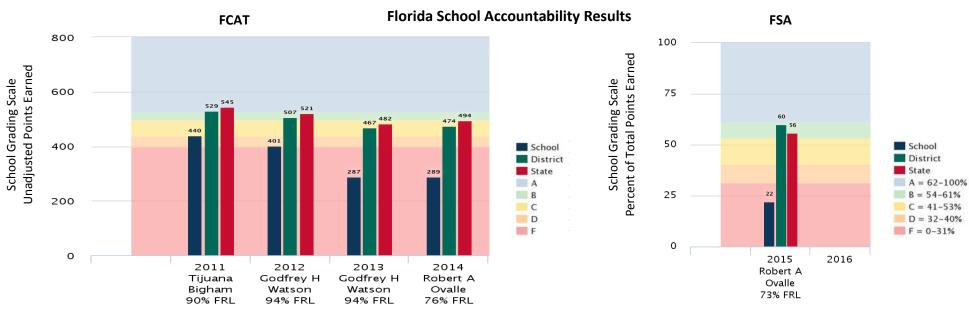


DA Region 4 Executive Director Jim Browder

CAMPBELL PARK ELEMENTARY SCHOOL

Implementing Year 2

	2011	2012	2013	2014	2015 Baseline	2016
School Grade	С	D	F	F	F	F
Percent Points Earned	55%	50%	36%	36%	22%	31%



2015-16 School Information

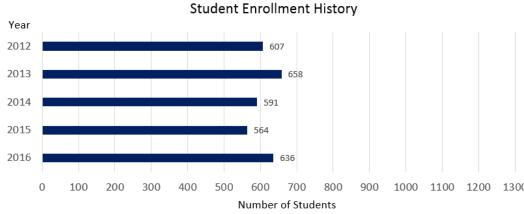
Principal Robert Ovalle (3 years in position per MSID)

School Number: 0481 Grades Served: PreK-5

Magnet Status: Not Applicable

Percent of Economically Disadvantaged Students: 85.7%

Percent of Minority Students: 91.0%
Percent of English Language Learners: **
Percent of Students with Disabilities: 20.7%



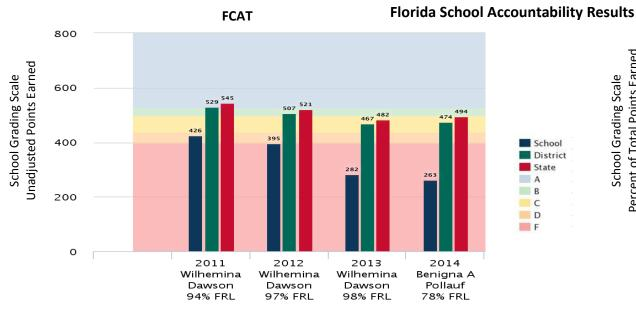


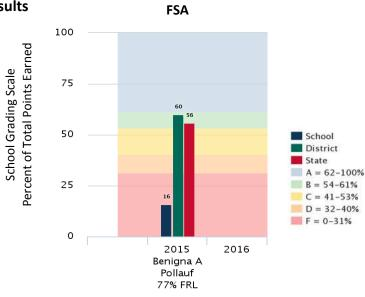
DA Region 4 Executive Director Jim Browder

FAIRMOUNT PARK ELEMENTARY SCHOOL

Implementing Year 3

	2011	2012	2013	2014	2015 Baseline	2016
School Grade	D	D	F	F	F	D
Percent Points Earned	53%	49%	35%	33%	16%	33%





2015-16 School Information

Principal Benigna Pollauf (3 years in position per MSID)

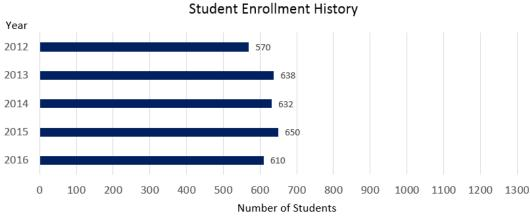
School Number: 1211 Grades Served: PreK-5

Magnet Status: Not Applicable

Percent of Economically Disadvantaged Students: 86.2%

Percent of Minority Students: 90.1%

Percent of English Language Learners: 1.6% Percent of Students with Disabilities: 18.2%



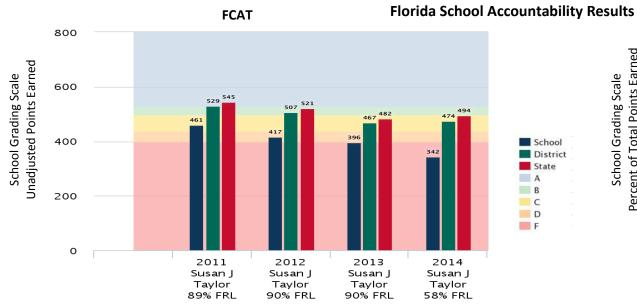


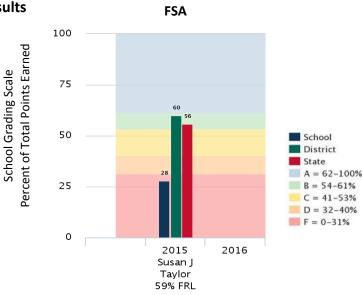
DA Region 4 Executive Director Jim Browder

HIGH POINT ELEMENTARY SCHOOL

Implementing Year 2

	2011	2012	2013	2014	2015 Baseline	2016
School Grade	С	D	D	F	F	D
Percent Points Earned	58%	52%	50%	43%	28%	40%





2015-16 School Information

Principal Susan Taylor (7 years in position per MSID)

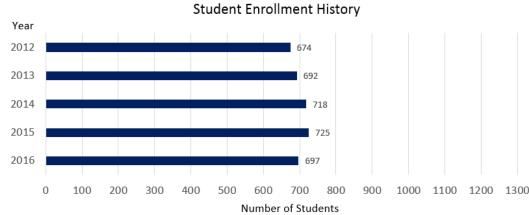
School Number: 1811 Grades Served: PreK-5

Magnet Status: Not Applicable

Percent of Economically Disadvantaged Students: 77.6%

Percent of Minority Students: 73.4%

Percent of English Language Learners: 35.7% Percent of Students with Disabilities: 15.1%





DA Region 4 Executive Director Jim Browder

MELROSE ELEMENTARY SCHOOL

Implementing Year 3

	2011	2012	2013	2014	2015 Baseline	2016
School Grade	F	F	F	F	F	F
Percent Points Earned	47%	46%	41%	31%	11%	28%

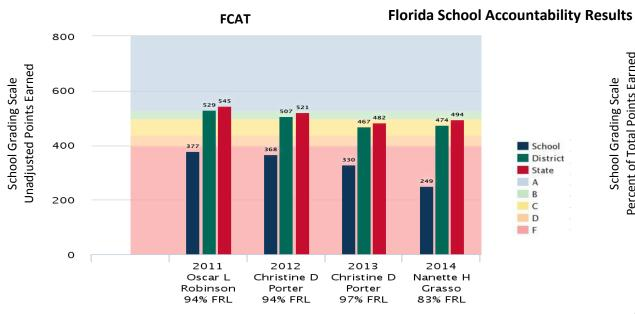
School

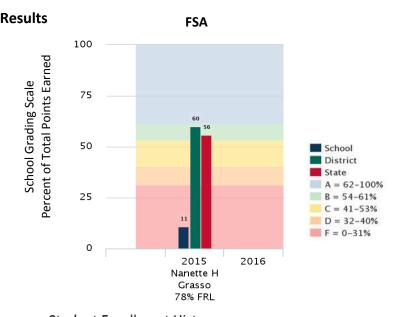
State

C

D

District





2015-16 School Information

Principal Nanette Grasso (3 years in position per MSID)

School Number: 2371 Grades Served: PreK-5

Magnet Status: Magnet Program - Other

Percent of Economically Disadvantaged Students: 87.8%

Percent of Minority Students: 91.4% Percent of English Language Learners: ** Percent of Students with Disabilities: 14.2%

