STATE BOARD OF EDUCATION Action Item

July 21, 2016

SUBJECT: Review of Turnaround Option Plans for School District of Polk County

PROPOSED BOARD ACTION

Consideration of Turnaround Option Plans for Approval

AUTHORITY FOR STATE BOARD ACTION

Section 1008.33, Florida Statutes

EXECUTIVE SUMMARY

Polk has five schools that require a new turnaround plan:

- Denison Middle School
- Kathleen Middle School
- Lake Alfred-Addair Middle School
- Shelley S. Boone Middle Schoo
- Westwood Middle School

Supporting Documentation Included: School Data Profiles. TOP Addendums (where relevant) and 2016-17 Turnaround Option Plans (under separate cover).

Invited Presenters: Jacqueline Byrd, Superintendent, Polk County Public Schools; Kay Fields, School Board Chair; Hershel Lyons, Chancellor, K-12 Public Schools; and Jim Browder, Regional Executive Director, Bureau of School Improvement

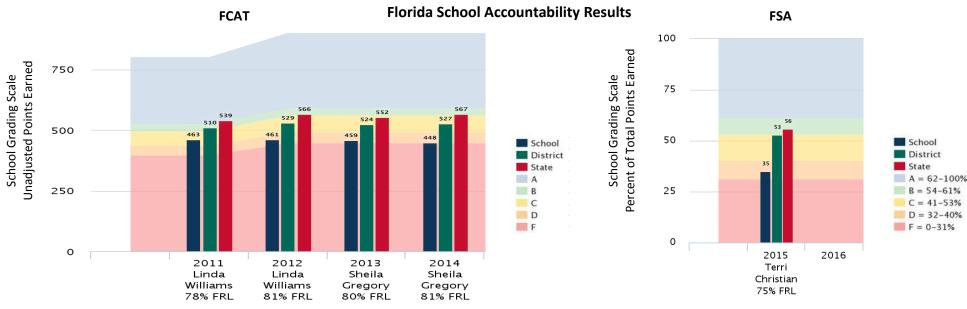


DA Region 4 Executive Director Jim Browder

DENISON MIDDLE SCHOOL

Implementing Year 2

	2011	2012	2013	2014	2015 Baseline	2016
School Grade	С	D	D	D	D	D
Percent Points Earned	58%	51%	51%	50%	35%	39%



2015-16 School Information

Principal Terri Christian (2 year in position per MSID)

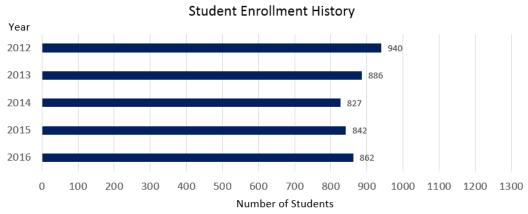
School Number: 0491 Grades Served: 6-8

Magnet Status: Not Applicable

Percent of Economically Disadvantaged Students: 60.8%

Percent of Minority Students: 64.0%

Percent of English Language Learners: 2.9% Percent of Students with Disabilities: 10.7%



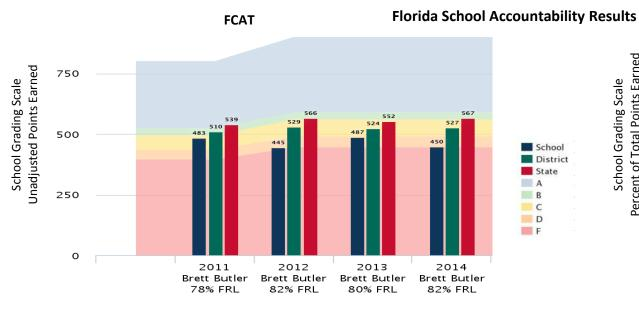


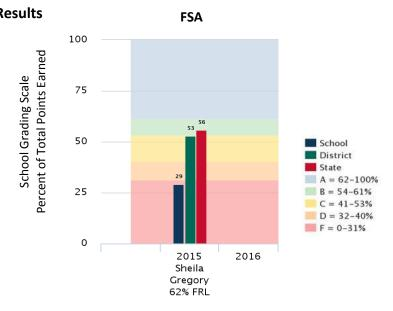
DA Region 4 Executive Director Jim Browder

KATHLEEN MIDDLE SCHOOL

Implementing Year 2

	2011	2012	2013	2014	2015 Baseline	2016
School Grade	С	D	D	D	F	D
Percent Points Earned	60%	49%	54%	50%	29%	39%





2015-16 School Information

Principal Sheila Gregory (2 year in position per MSID)

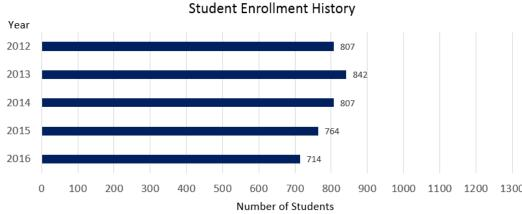
School Number: 1191 Grades Served: 6-8

Magnet Status: Not Applicable

Percent of Economically Disadvantaged Students: 64.6%

Percent of Minority Students: 51.2%

Percent of English Language Learners: 4.3% Percent of Students with Disabilities: 13.4%





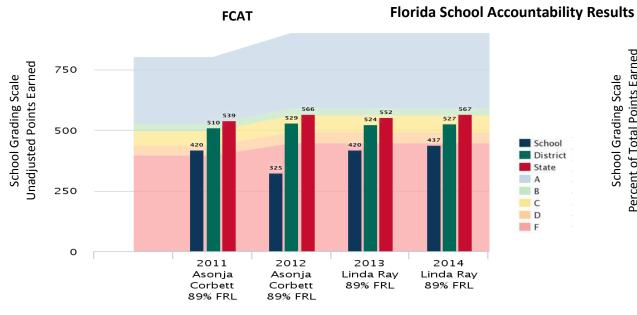
DA Region 4 Executive Director Jim Browder

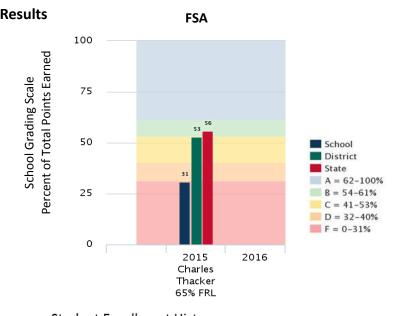
LAKE ALFRED-ADDAIR MIDDLE SCHOOL

Implementing Year 3

	2011	2012	2013	2014	2015 Baseline	2016
School Grade	D	F	F	F	F	D
Percent Points Earned	53%	41%	47%	49%	31%	36%

C





2015-16 School Information

Principal Charles Thacker (2 year in position per MSID)

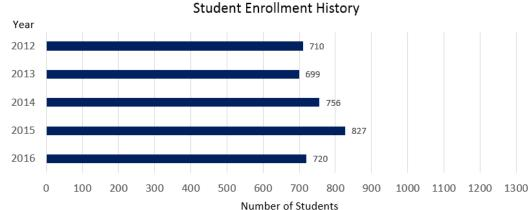
School Number: 1662 Grades Served: 6-8

Magnet Status: Not Applicable

Percent of Economically Disadvantaged Students: 65.7%

Percent of Minority Students: 71.1%

Percent of English Language Learners: 17.1% Percent of Students with Disabilities: 15.1%



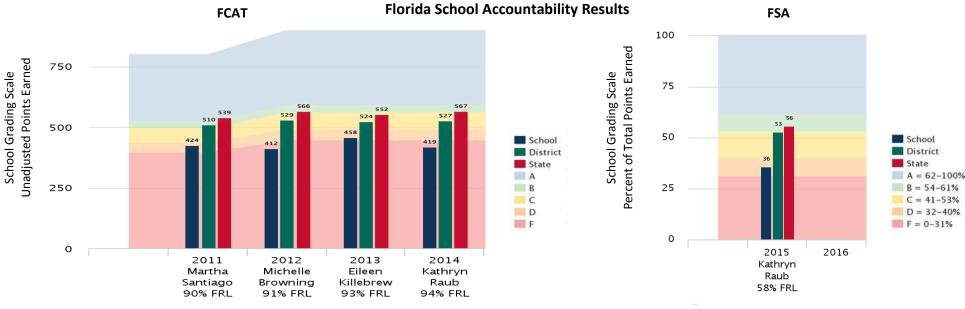


DA Region 4 Executive Director Jim Browder

SHELLEY S. BOONE MIDDLE SCHOOL

Implementing Year 2

	2011	2012	2013	2014	2015 Baseline	2016
School Grade	D	F	D	F	D	D
Percent Points Earned	53%	46%	51%	47%	36%	32%



2015-16 School Information

Principal Kathryn Raub (3 years in position per MSID)

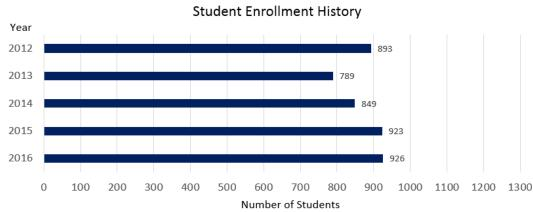
School Number: 0321 Grades Served: 6-8

Magnet Status: Not Applicable

Percent of Economically Disadvantaged Students: 67.8%

Percent of Minority Students: 81.8%

Percent of English Language Learners: 27.2% Percent of Students with Disabilities: 12.4%





DA Region 4 Executive Director Jim Browder

WESTWOOD MIDDLE SCHOOL

Implementing Year 2

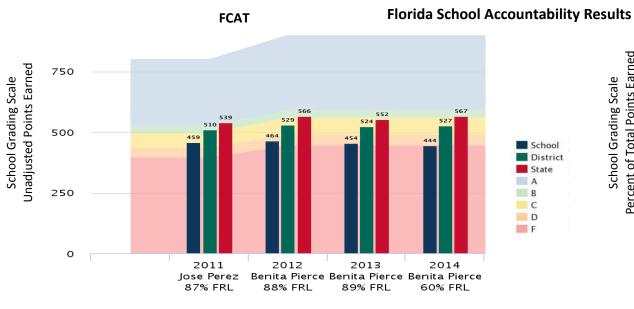
	2011	2012	2013	2014	2015 Baseline	2016
School Grade	С	D	D	F	D	D
Percent Points Earned	57%	52%	50%	49%	38%	39%

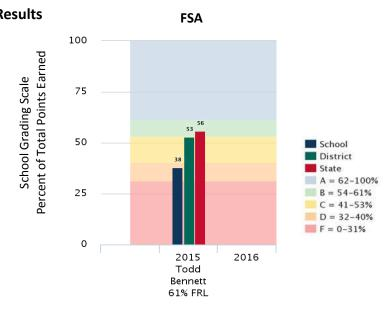
School

District State

C

D





2015-16 School Information

Principal Todd Bennett (2 years in position per MSID)

School Number: 0571 Grades Served: 6-8

Magnet Status: Not Applicable

Percent of Economically Disadvantaged Students: 67.0%

Percent of Minority Students: 71.8%

Percent of English Language Learners: 7.0% Percent of Students with Disabilities: 14.9%

