

#### **Division of Florida Colleges**

February 2, 2023





## **Presented By:**

**Dottie Sisley** 

Director, Florida College System Budget Office

Lisa Cook

Associate Vice Chancellor of Fiscal Policy



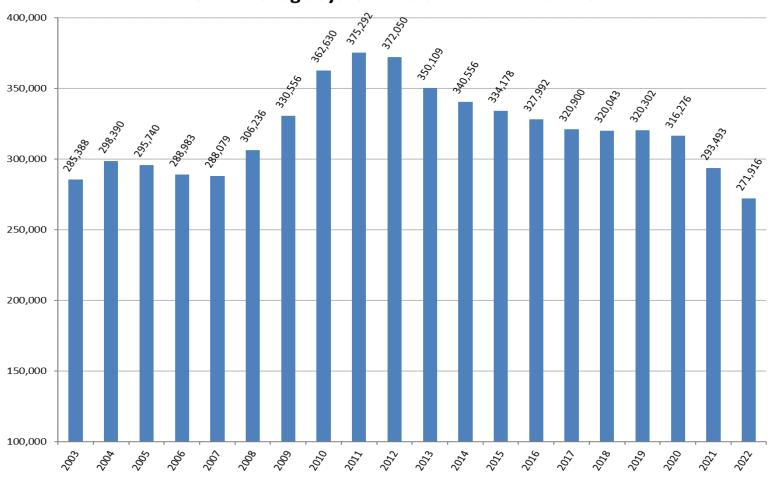
## **Enrollment & Funding Update**





#### 2003-2022 FCS FTE Enrollment

#### Florida College System Historical FTE Enrollment

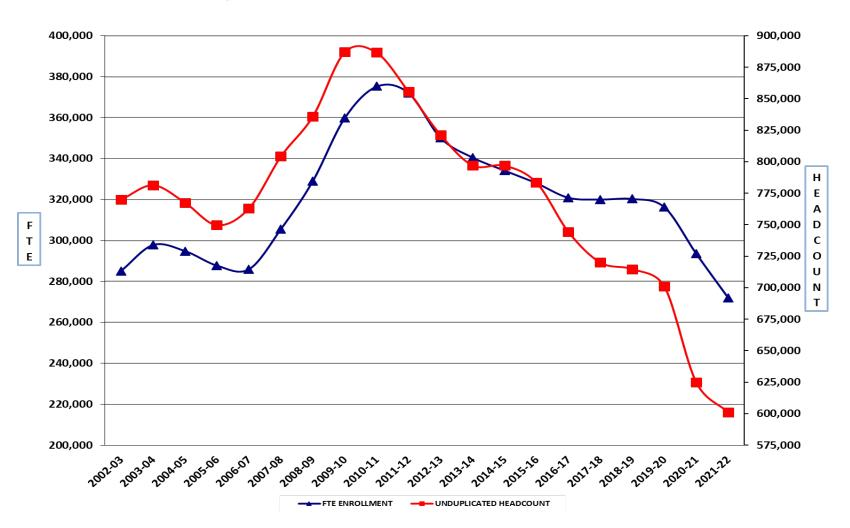






## **FTE and Headcount**

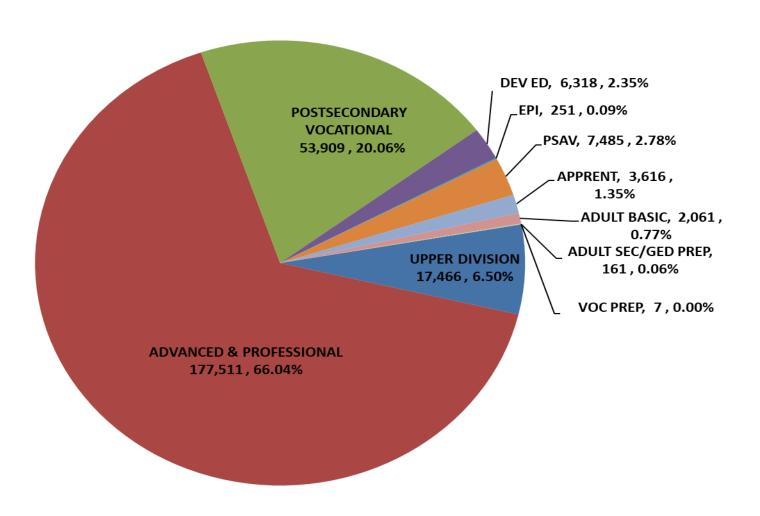
#### Comparison of FTE Enrollment vs. Headcount Enrollment







## **2022-23 FTE-1A Program Estimates**

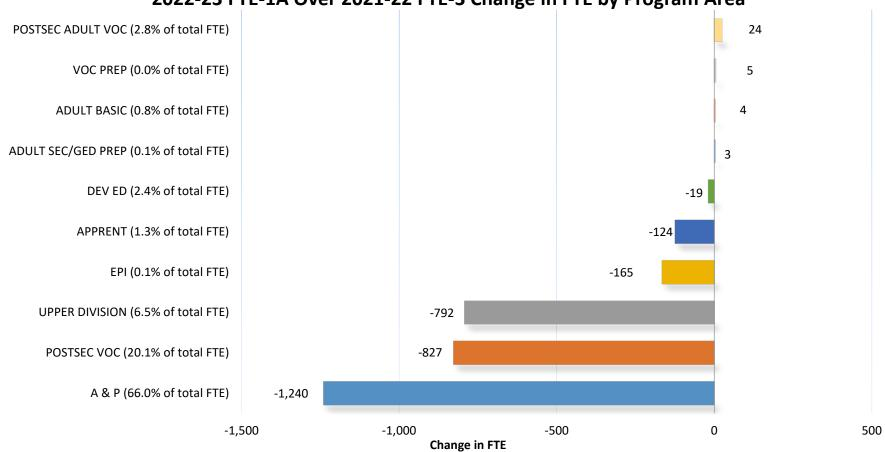






## **Enrollment Change by Program**

## Florida College System 2022-23 FTE-1A Over 2021-22 FTE-3 Change in FTE by Program Area

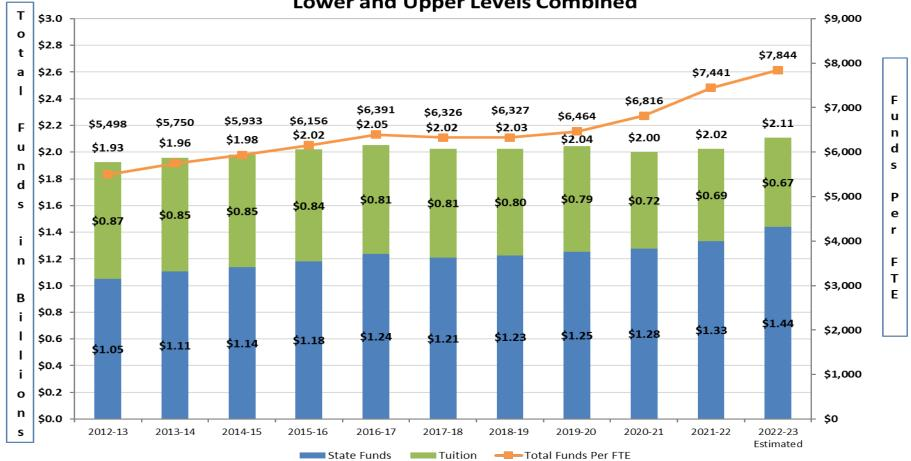






## **Total Program Funds by Source and FTE**

The Florida College System
Program Fund Appropriations by Source and Per FTE Student
Lower and Upper Levels Combined



Note: Amounts reflect appropriations for Community College Program Fund/Florida College System Program Fund ( CCPF/FCSPF) and Performance-Based Incentives from 2012-13 through 2022-23. State funds include General Revenue and Educational Enhancement Trust Fund. Tuition includes out-of-state fee and technology fees. Tuition amounts for 2022-23 are estimated based on 2022-23 FTE-1A. *Totals may not add due to rounding.* 



## 2021-2022 Cost Analysis Update





## **Cost Analysis Expenditure by Function**

## FLORIDA COLLEGE SYSTEM ANNUAL COST ANALYSIS % EXPENDITURES BY FUNCTION 10 YEAR HISTORICAL COMPARISON





## **Legislative Implementation Update**





## **Proposed FCS Funding Model**

Considers program offerings, size, service regions, and performance on student completions. Has two components:

#### **Index Distribution**

Calculates a % index for funding based on institutional shares:

- Enrollments using 3-yr FTE average weighted for workforce
- Completions of AA transfer and workforce credentials (certifications, certificates and degrees)
- Economies of scale and regional cost differentials





## **Proposed FCS Funding Model cont.**

#### Size-Based Target

Seeks to increase average funding per FTE of system as a whole, while prioritizing institutions who are further away from their target funding within the system average.

- Moving upward the current average System funding per FTE toward the national average for 2year colleges, and
- Calculating a target amount for each college that reflects its appropriate contribution to system average funding based on:
  - Current funding
  - Program mix (weighting workforce FTE)
  - Economies of scale





### Florida College System Spending Plans

Spending plans were posted on the website in November as required by s. 1013.841, F.S.

#### **Foreign Gift and Contract Reporting**

One college reported gifts for fiscal year 2021-22.

First report for 2022-23 was due January 31, 2023.

Final report for 2022-23 is due July 31, 2023.





## **Dual Enrollment Scholarship Program**

FCS Fall Disbursements for 2022-23

26 of 28 Colleges received funds

Tuition \$2,578,335

Materials <u>573,104</u>

Total \$3,151,439

Fall Disbursements (FCS+SUS+Tech)

Total \$3,353,390





#### **PIPELINE**

- Payment 2 sent out January 18<sup>th</sup> \$10m
- Payment 3 scheduled for mid-April \$10m
- Colleges have local discretion and flexibility to expend PIPELINE funds for supporting any state funding eligible program.
- Reporting requirements (format forthcoming):
  - Funds expended in FY 2022-23
  - Programs benefitting from the expenditures
  - Impact of funds on program quality, student access and achievement.
- Questions? Email <u>PIPELINE@fldoe.org</u>





#### LINE

The full \$20 million was obligated to 26 entities, including 16 FCS institutions. Award letters are still being processed. Amounts below are recommended but may not be final.

| \$120,000   | Northwest FL   | \$75,000  |
|-------------|--|---|
| \$6,718,852 | Polk   | \$60,000  |
| \$1,900,000 | St. Petersburg   | \$80,000  |
| \$890,000   | Santa Fe   | \$410,000   |
| \$235,000   | Seminole   | \$750,000   |
| \$150,000   | South FL   | \$200,000   |
| \$545,000   | Tallahassee  | \$145,000   |
| \$1,540,480 | Valencia   | \$689,198   |
|             | \$6,718,852<br>\$1,900,000<br>\$890,000<br>\$235,000<br>\$150,000<br>\$545,000 | \$6,718,852 Polk<br>\$1,900,000 St. Petersburg<br>\$890,000 Santa Fe<br>\$235,000 Seminole<br>\$150,000 South FL<br>\$545,000 Tallahassee |





#### FCS Postsecondary Performance-Incentive Funds History







#### **Open Door Grant Program**

- For 2022-23, 22 colleges applied and were awarded funds, totaling almost \$16 million.
- FDOE revised Open Door rule 6A-20.045, F.A.C., which included adding programs up to 1,350 clock hours (previously 900 clock hours), allowing colleges to offer Open Door funds to more students in workforce programs. The pre-approved programs can be found at <a href="https://www.fldoe.org/academics/career-adult-edu/funding-opportunities/opendoor.stml">https://www.fldoe.org/academics/career-adult-edu/funding-opportunities/opendoor.stml</a>.
- Quarterly performance reporting is required, to include information on the students who enrolled in the program, as well as an explanation of expended funds to date.





## **Open Door Grant Program cont.**

| Broward         | \$2.9m | Miami Dade      | \$2.0m |
|-----------------|--------|-----------------|--------|
| Central FL      | \$267k | North FL        | \$600k |
| Daytona         | \$453k | Palm Beach      | \$726k |
| FL SouthWestern | \$316k | Pasco-Hernando  | \$243k |
| FSCJ            | \$1.1m | Pensacola       | \$250k |
| FL Keys         | \$719k | Polk            | \$377k |
| Hillsborough    | \$823k | St. Johns River | \$4.7k |
| Indian River    | \$1.1m | St. Petersburg  | \$596k |
| FL Gateway      | \$391k | Santa Fe        | \$206k |
| Lake-Sumter     | \$7.0k | Seminole        | \$462k |
| SCF             | \$721k | Valencia        | \$1.7m |





#### Florida Job Growth Grant Funds

Awarded to FCS Institutions

2022-23 as of December 31, 2022

\$11.5M

Eastern Florida State College

Daytona State College

Indian River State College

#### **FDOE Pathways to Career Opportunities Grant Funds**

Awarded to FCS Institutions

2022-23 as of December 31, 2022

\$6.4M

Eastern Florida State College

Daytona State College

Indian River State College



## **Facilities Planning & Budgeting**





#### **Deferred Maintenance Projects**

Funds must be encumbered by December 31, 2024 Funds must be fully expended by December 31, 2026



## August 2022 PECO Revenue (K-20)

Estimates (Cash only)

|         | January 2022    | August 2022     |
|---------|-----------------|-----------------|
| 2023-24 | \$484.5 million | \$788.1 million |
| 2024-25 | \$569.1 million | \$640.6 million |
| 2025-26 | \$703.3 million | \$768.0 million |





## **August 2022 PECO for FCS**

Preliminary Estimates (SODA + Projects)

```
2023-24 $162.8 (91.7M+71.1M)
```





## **FCS Fixed Capital Outlay**

Based on PECO as of August, 2022

53 projects on prioritized list Total request \$701.9M 3-year list includes 9 projects \$198.7M, 8 fully funded



## Section 1013.40, Florida Statutes

Planning and construction of FCS institution facilities; property acquisition.

(1) The need for FCS institution facilities shall be established by a survey conducted pursuant to this chapter. The facilities recommended by such survey must be approved by the State Board of Education, and the projects must be constructed according to the provisions of this chapter and State Board of Education rules.



## Section 1013.40, Florida Statutes cont.

# Planning and construction of FCS institution facilities; property acquisition.

- (2) No FCS institution may expend public funds for the acquisition of additional property without the specific approval of the Legislature.
- (3) No facility may be acquired or constructed by a FCS institution or its direct-support organization if such facility requires general revenue funds for operation or maintenance upon project completion or in subsequent years of operation, unless prior approval is received from the Legislature.



## **Educational Plant Surveys**

College Surveys due June 30, 2023

FL SouthWestern St. Petersburg

FSC at Jacksonville Santa Fe

FL Keys Seminole

Indian River South FL

Palm Beach Tallahassee

Polk Valencia



## **Space Needs Recommendations Work Group**

#### Monthly Meetings via Teams since October

#### 2022 Recommendation 1

 Review instructional space usage and determine whether existing space utilization, square footage space need formulas and student station ratios for classroom and lab spaces are in line with current instructional platforms (online versus face-to-face, etc.).

#### 2022 Recommendation 2

 Current workforce (vocational) lab space descriptions and student station sizes were developed in the 1970's and prescribed in the State Requirements for Educational Facilities (SREF), which has not been fully updated since 2014. Review and suggest revisions to program terminology and student station sizes in the Size of Space and Occupant Design Criteria Table in Chapter 6, Section 6.1 of the SREF to reflect current program usage.

Finalize recommendation(s) by June 30<sup>th</sup>.



## **Capital Improvement Plan (CIP) Workshop**

Will be hosted by Daytona State College Thursday & Friday, April 20-21, 2023

CIP Due Date\*: Friday, June 30<sup>th</sup>, 2023

\*Note: CIP must be approved by college District Board of Trustees.



## **Questions?**





## www.FLDOE.org







