District Workforce Education State Summary (Adult and Postsecondary, 2007-08)

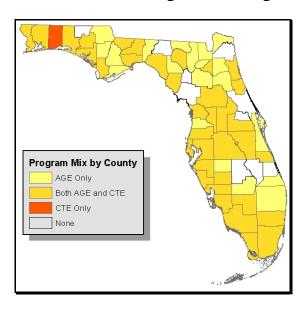


Distribution of Programs

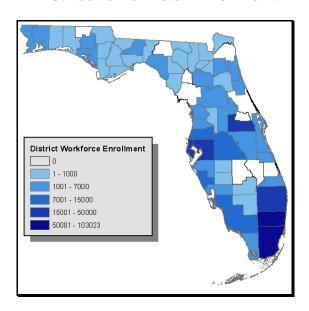
Districts with workforce education programs – 57
Districts with career certificate programs – 36
Districts with adult general education programs – 56
Career centers – 44

Geographic Overview: Postsecondary Career and Technical Education (CTE) and Adult General Education (AGE) Program Offerings and Total Enrollment by County

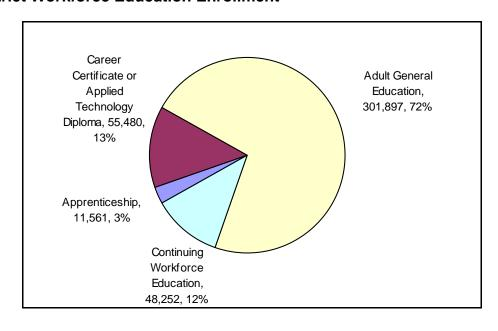
Distribution of Program Offerings



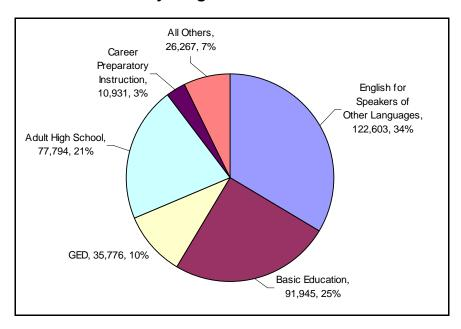
Distribution of Total Enrollment



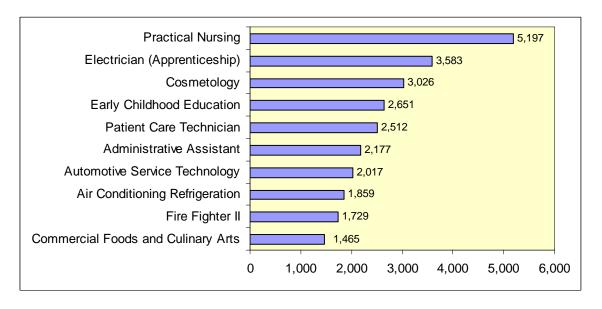
Statewide District Workforce Education Enrollment



District Adult Education Enrollment by Program



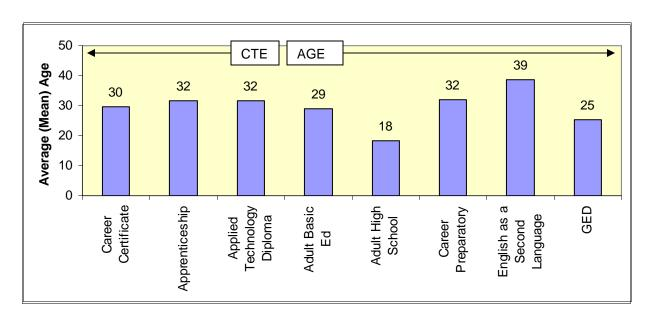
Top Ten District Postsecondary Career and Technical Education Program Enrollments



Gender and Race/Ethnicity Distribution by District Workforce Education Program Area

	Gender			Race/Ethnicity				
District Workforce Education Program Area	Female	Male	African- American	American Indian	Asian	Hispanic	Multi- racial	White
Adult General Education	52.4%	47.6%	27.7%	0.2%	2.1%	46.2%	1.2%	22.6%
Career Certificate & Applied Technology Diploma	51.9%	48.1%	27.1%	0.3%	2.0%	24.3%	1.5%	44.9%
Apprenticeship	13.0%	87.0%	25.6%	0.2%	1.4%	21.8%	1.3%	49.8%
Continuing Workforce Education	47.2%	52.8%	20.0%	0.4%	1.7%	16.6%	1.8%	59.6%

Average Age of Students by District Workforce Education Program Area



District Postsecondary Career and Technical Education Completions

Occupational Completion Points	61,743
Terminal Occupational Completion Points ¹	32,969
Program Completers ²	13,067

¹ Terminal Occupational Completion points are common exit points from which students can enter employment with a set of competencies required for a specific occupation.

² Program completers are students who have completed all of the Occupational Completion Points in a certificate or diploma program.

Adult General Education Completions

Adult General Education Program Area	Literacy Completion Points (LCPs)	Diplomas
Basic Education	45,633	NA
Adult High School	115,561	1,058
General Educational Development (GED)	47,288	17,032
English as a Second Language (ESOL)	48,414	NA
Career Preparatory Instruction	5,684	NA
Other	7,215	NA
Total	269,795	18,090

Employment Outcomes

- Estimated initial fulltime annual earnings of a district certificate program completer in 2006-07 was \$32,112
- 71% of district certificate program completers in 2006-07 were employed in fall 2007

Average Initial Annual Earnings of District Career Certificate Completers in Select Programs Linked to Statewide Targeted Occupations List

