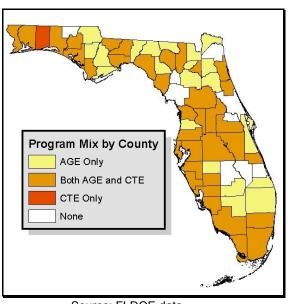
# **District Career and Adult Education Summary, 2009-10**

#### **Distribution of Programs**

Districts with workforce education programs – 58
Districts with career certificate programs – 36
Districts with adult general education programs – 57
Career centers – 46

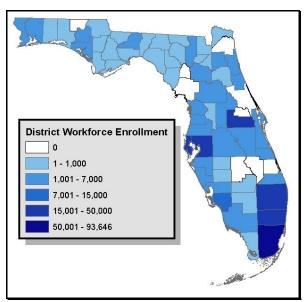
Geographic Overview: Postsecondary Career and Technical Education (CTE) and Adult General Education (AGE) Program Offerings and Total Enrollment by County

### **Distribution of Program Offerings**



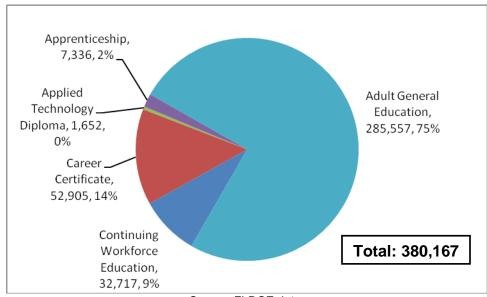
Source: FLDOE data

#### **Distribution of Total Enrollment**



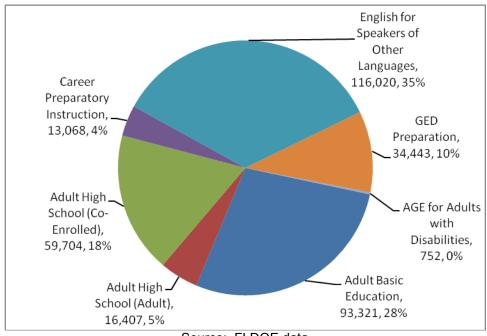
Source: FLDOE data

#### Statewide District Workforce Education Enrollment



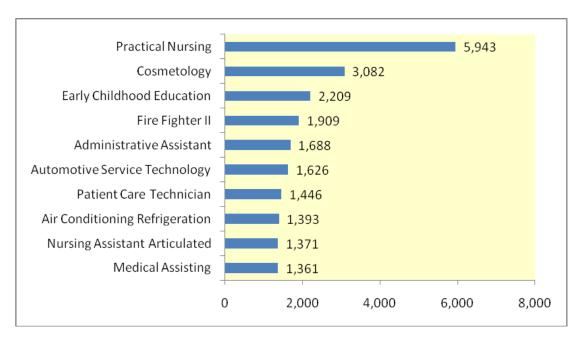
Source: FLDOE data

# District Adult General Education Enrollment by Program<sup>1</sup>



Source: FLDOE data

## **Top Ten District Postsecondary Career and Technical Education Program Enrollments**



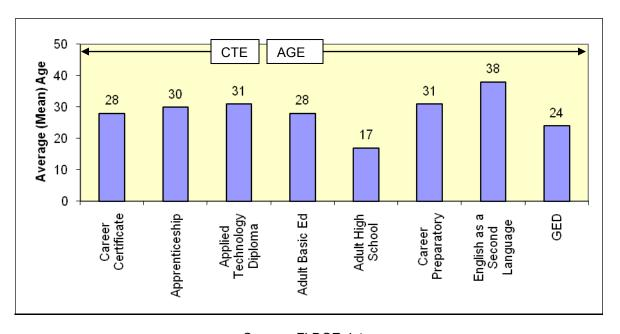
Source: FLDOE data

# Gender and Race/Ethnicity Distribution by District Workforce Education Program Area

	Gender			Race/Ethnicity				
District Workforce Education Program Area	Female	Male	African- American	American Indian	Asian	Hispanic	Multi- racial	White
Adult General Education	52.3%	47.7%	28.8%	0.2%	2.3%	44.6%	1.2%	22.8%
Career Certificate & Applied Technology Diploma	51.4%	48.6%	26.7%	0.3%	2.1%	24.7%	1.5%	44.7%
Apprenticeship	14.1%	85.9%	24.4%	0.3%	1.4%	22.0%	1.2%	50.7%
Continuing Workforce Education	43.0%	57.0%	18.8%	0.3%	1.8%	16.0%	1.5%	61.5%

Source: FLDOE data

### Average Age of Students by District Workforce Education Program Area



Source: FLDOE data

# **District Postsecondary Career and Technical Education Completions**

Occupational Completion Points	68,437	
Terminal Occupational Completion Points <sup>1</sup>	32,606	
Program Completers <sup>2</sup>	15,705	

Source: FLDOE data

<sup>&</sup>lt;sup>1</sup> Terminal Occupational Completion points are common exit points from which students can enter employment with a set of competencies required for a specific occupation.

<sup>&</sup>lt;sup>2</sup> Program completers are students who have completed all of the Occupational Completion Points in a certificate or diploma program.

### **Adult General Education Learning Gains and Diplomas**

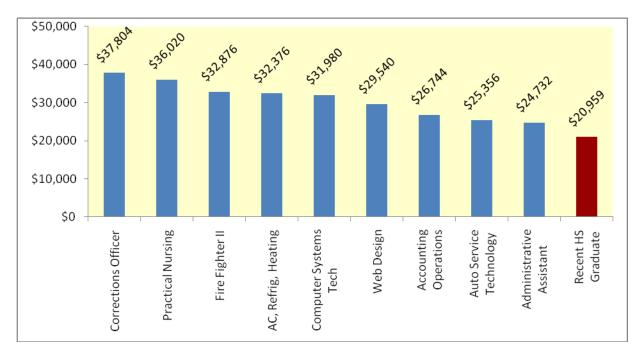
Adult General Education Program Area	Learning Gains (Literacy Completion Points)	Diplomas
Basic Education	47,964	NA
Adult High School (Adult)	35,596	1,286
Adult High School (Co-Enrolled)	121,697	21,236
General Educational Development (GED)	38,021	15,463
English as a Second Language (ESOL)	45,302	NA
Career Preparatory Instruction	7,725	NA
Total	296,305	37,985

Source: FLDOE data

## **Employment Outcomes**

- ➤ Estimated initial fulltime annual earnings of a district certificate program completer in 2008-09 was \$32,733
- ➤ 63% of district certificate program completers in 2008-09 were employed in fall 2009

# Average Initial Annual Earnings of District Career Certificate Completers in Select Programs Linked to Occupations on the Statewide Targeted Occupations List



Source: Florida Education & Training Placement Information Program Outcomes Reports

<sup>&</sup>lt;sup>1</sup> Students may have been enrolled in more than one program. Because of the duplication, the total enrollment in this chart is larger than the adult general education enrollment in the previous chart.