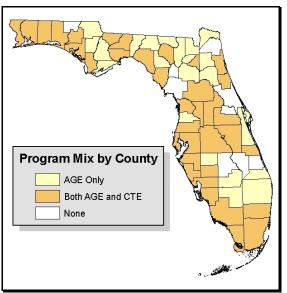
District Career and Adult Education Summary, 2010-11

Distribution of Programs

Districts with workforce education programs – 58 Districts with career certificate programs – 37 Districts with adult general education programs – 58 Career centers – 47

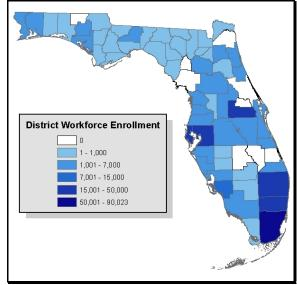
Distribution of Program Offerings

Geographic Overview: Postsecondary Career and Technical Education (CTE) and Adult General Education (AGE) Program Offerings and Total Enrollment by County



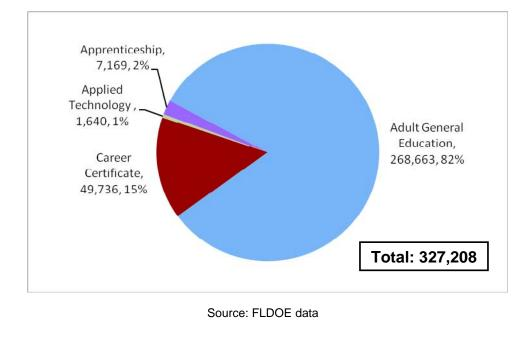
Source: FLDOE data

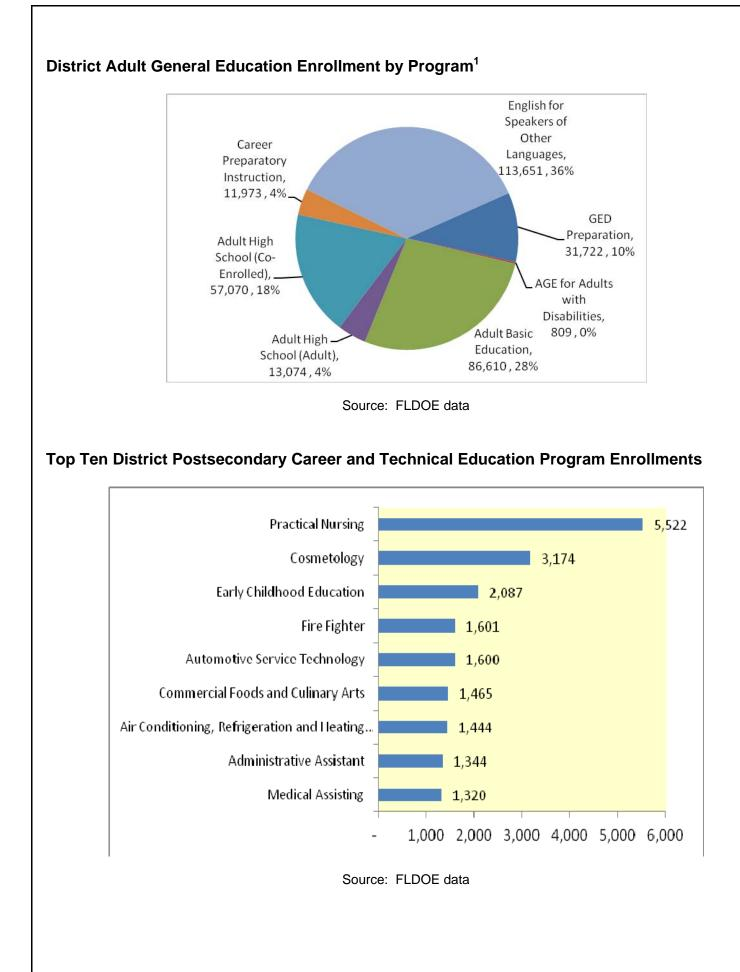




Source: FLDOE data

Statewide District Workforce Education Enrollment



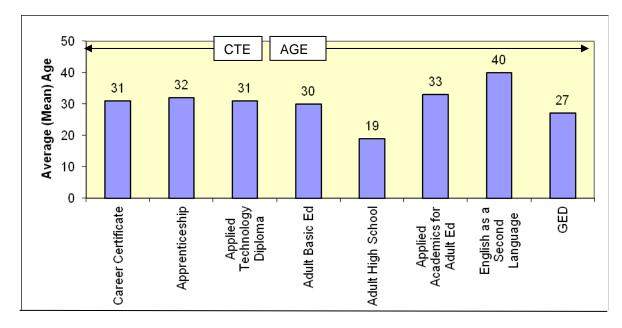


		Gender		Race/Ethnicity						
District Workforce Education Program Area	Female	Male	African- American	American Indian	Asian	Hispanic	Multi- racial	Pacific Islander	White	
Adult General Education	52.4%	47.6%	30.5%	0.4%	1.9%	43.9%	1.1%	0.4%	21.8%	
Career Certificate & Applied Technology Diploma	49.5%	50.5%	27.2%	0.5%	1.7%	24.9%	1.0%	0.2%	44.7%	
Apprenticeship	17.5%	82.5%	21.3%	0.4%	1.1%	19.2%	0.9%	0.2%	56.9%	

Gender and Race/Ethnicity Distribution by District Workforce Education Program Area

Source: FLDOE data

Average Age of Students by District Workforce Education Program Area



Source: FLDOE data

District Postsecondary Career and Technical Education Completions

Occupational Completion Points	70,328
Terminal Occupational Completion Points ²	35,598
Program Completers ³	15,880

Source: FLDOE data

Adult General Education Learning Gains and Diplomas

Adult General Education Program Area	Learning Gains (Literacy Completion Points)	Diplomas
Basic Education	44,543	NA
Adult High School (Adult)	29,554	1,122
Adult High School (Co-Enrolled)	114,906	21,547
General Educational Development (GED)	38,660	15,463*
English as a Second Language (ESOL)	47,835	NA
Career Preparatory Instruction	6,680	NA
Total	282,178	37,985

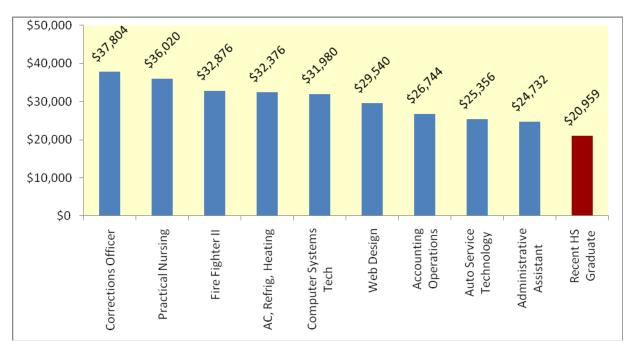
* 2009-10 data

Source: FLDOE data

Employment Outcomes

- Estimated initial fulltime annual earnings of a district certificate program completer in 2008-09 was \$32,733
- > 63% of district certificate program completers in 2008-09 were employed in fall 2009

Average Initial Annual Earnings of District Career Certificate Completers in Select Programs Linked to Occupations on the Statewide Targeted Occupations List



Source: Florida Education & Training Placement Information Program Outcomes Reports

¹ Students may have been enrolled in more than one program. Because of the duplication, the total enrollment in this chart is larger than the adult general education enrollment in the previous chart.

² Program completers are students who have completed all of the Occupational Completion Points in a certificate or diploma program.

³ Program completers are students who have completed all of the Occupational Completion Points in a certificate or diploma program.