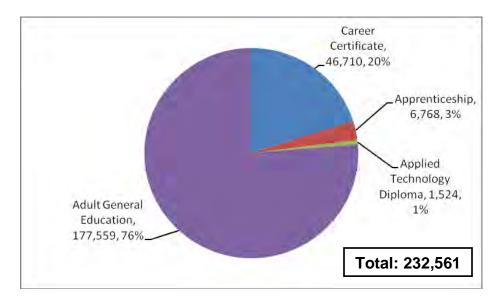
Distribution of Programs

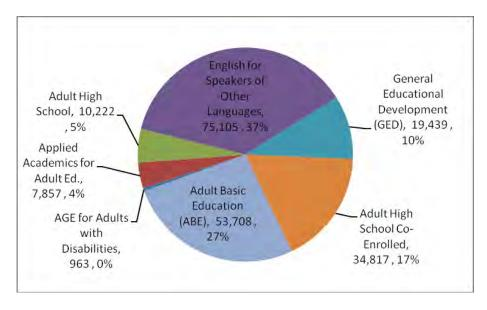
Districts with workforce education programs – 58
Districts with career certificate programs – 36
Districts with adult general education programs – 57
Districts with apprenticeship programs - 17
Career centers – 47

Statewide District Workforce Education Enrollment



Source: FLDOE data

District Adult General Education Enrollment by Program¹



Source: FLDOE data

Top Ten District Postsecondary Career and Technical Education Program Enrollments



Source: FLDOE data

Gender and Race/Ethnicity Distribution by District Workforce Education Program Area

	Gender			Race/Ethnicity					
District Workforce Education Program Area	Female	Male	African- American	American Indian	Asian	Hispanic	Multi- racial	Pacific Islander	White
Adult General Education	52.9%	47.1%	30.6%	0.4%	2.0%	44.8%	1.0%	0.2%	21.1%
Career Certificate & Applied Technology Diploma	49.6%	50.4%	26.5%	0.4%	1.9%	26.3%	1.1%	0.1%	43.7%
Apprenticeship	17.8%	82.2%	20.4%	0.4%	1.0%	18.4%	0.8%	0.2%	58.8%

Source: FLDOE data

District Postsecondary Career and Technical Education Completions

Occupational Completion Points	63,566		
Terminal Occupational Completion Points ²	31,847		
Program Completers ³	15,315		

Source: FLDOE data

Adult General Education Learning Gains and Diplomas

Adult General Education Program Area	Learning Gains (Literacy Completion Points)	Diplomas
Basic Education	31,212	NA
Adult High School (Adult)	23,897	994*
General Educational Development (GED)	26,455	15,225*
English as a Second Language (ESOL)	31,334	NA
Applied Academics for Adult Education	5,696	NA
Total	118,594	16,219

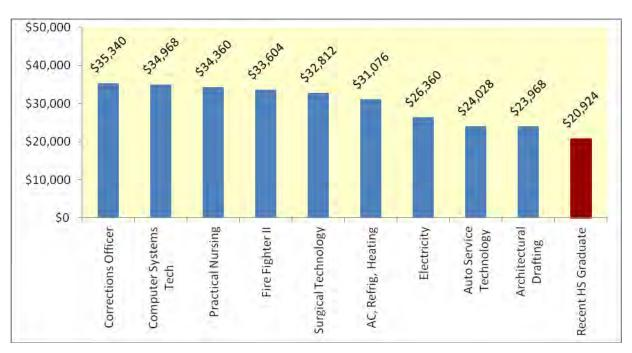
^{* 2010-11} data

Source: FLDOE data

Employment Outcomes

- ➤ Estimated initial fulltime annual earnings of a 2009-10 district certificate terminal OCP earners was \$31,468
- ➤ 61% of district certificate completers in 2009-10 were employed in fall 2010

Fall 2010 Average Initial Annual Earnings of District Career Certificate Completers in Select Programs Linked to Occupations on the Statewide Demand Occupations List



Source: Florida Education & Training Placement Information Program Outcomes Reports

¹ Students may have been enrolled in more than one program. Because of the duplication, the total enrollment in this chart is larger than the adult general education enrollment in the previous chart.

² Terminal Occupational Completion Points are exit points in a program from which students may exit with skills sufficient to prepare them for a specific occupation.

³ Program completers are students who have completed all of the Occupational Completion Points in a certificate program and met applicable basic skills requirements.