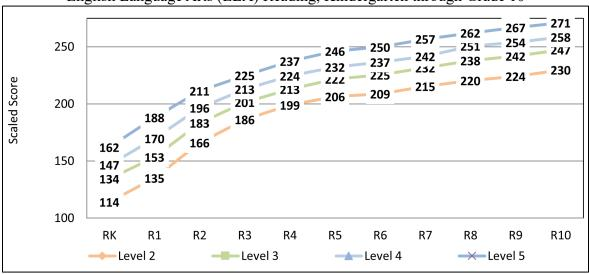
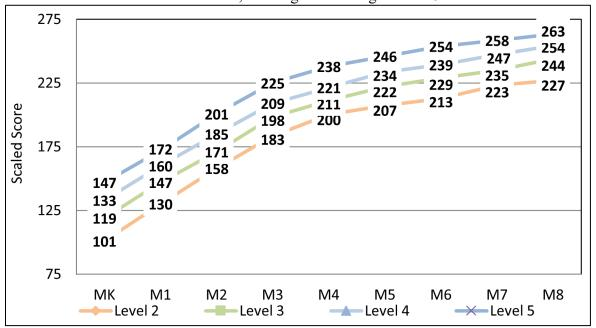


## Benchmarks for Excellent Student Thinking (B.E.S.T.) Commissioner's Achievement Level Cut Score Recommendations

Achievement Level Cuts Across Grades English Language Arts (ELA) Reading, Kindergarten through Grade 10

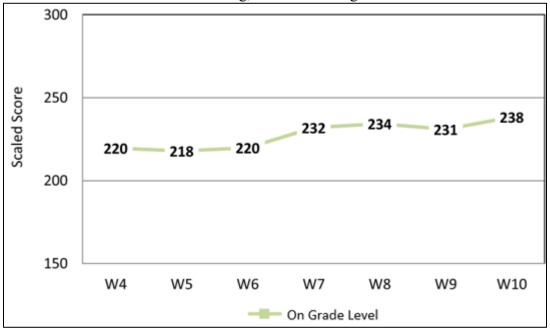


Achievement Level Cuts Across Grades Mathematics, Kindergarten through Grade 8

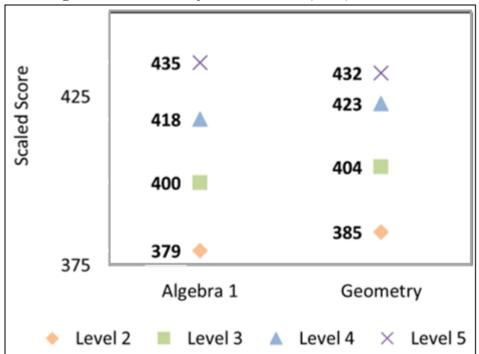


B.E.S.T. Assessments Commissioner's Achievement Level Cut Scores Recommendations

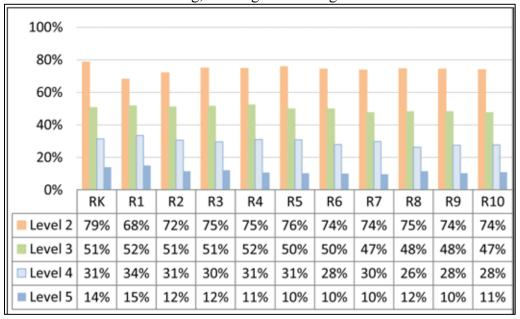
On Grade Level Cut Across Grades ELA Writing, Grades 4 through 10



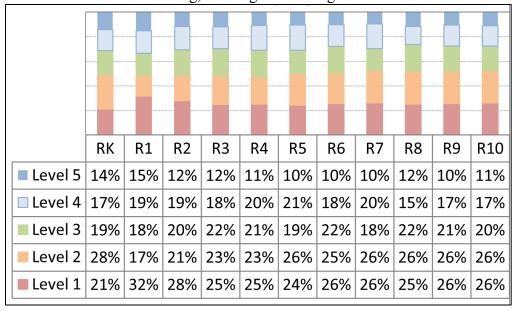
Achievement Level Cuts Algebra 1 and Geometry End-of-Course (EOC) Assessments



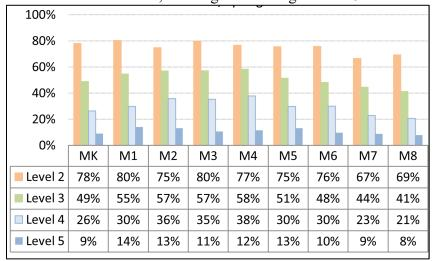
Percentage of Students Scoring at and Above Each Achievement Level ELA Reading, Kindergarten through Grade 10



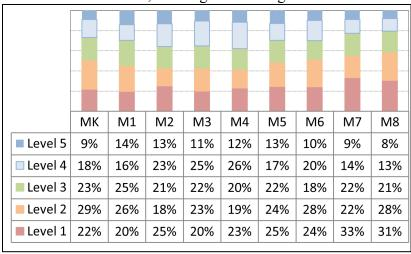
Percentage of Students Scoring in Each Achievement Level ELA Reading, Kindergarten through Grade 10



Percentage of Students Scoring at and Above Each Achievement Level Mathematics, Kindergarten through Grade 8



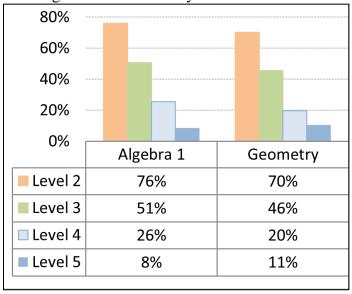
Percentage of Students Scoring in Each Achievement Level Mathematics, Kindergarten through Grade 8



Percentage of Students Scoring On Grade Level ELA Writing, Grades 4 through 10



Percentage of Students Scoring at and Above Each Achievement Level Algebra 1 and Geometry EOC Assessments



Percentage of Students Scoring in Each Achievement Level Algebra 1 and Geometry EOC Assessments

	Algebra	1	Geometry		
Level 5	8%		11%		
Level 4	17%		9%		
Level 3	25%		26%		
Level 2	25%		25%		
Level 1	24%		30%		