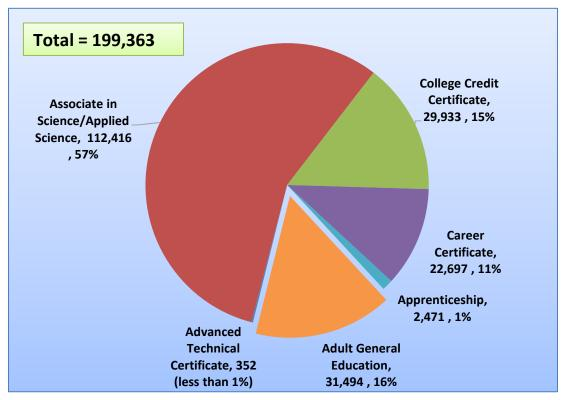


## DISTRIBUTION OF PROGRAMS<sup>1</sup>

Institutions with workforce education programs – 28

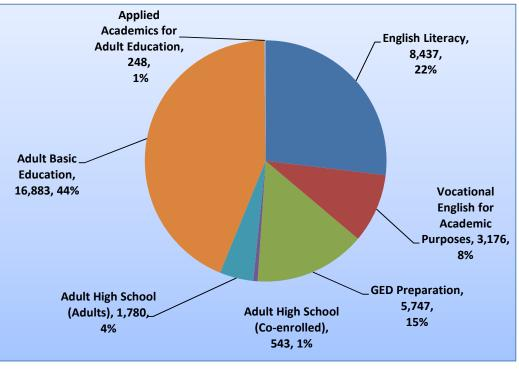
Institutions with college credit career and technical education (CTE) programs (Associate in Science/Associate in Applied Science) - 28 Institutions with career certificate programs – 26 Institutions with apprenticeship programs – 11 Institutions with adult general education (AGE) programs – 15

### STATEWIDE FLORIDA COLLEGE WORKFORCE EDUCATION HEADCOUNT BY PROGRAM AREA



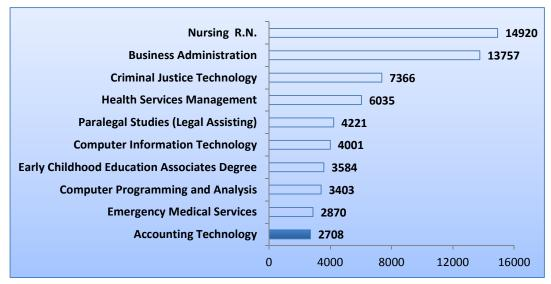


# BREAKOUT: STATEWIDE FLORIDA COLLEGE ADULT GENERAL EDUCATION HEADCOUNT BY PROGRAM<sup>2</sup>



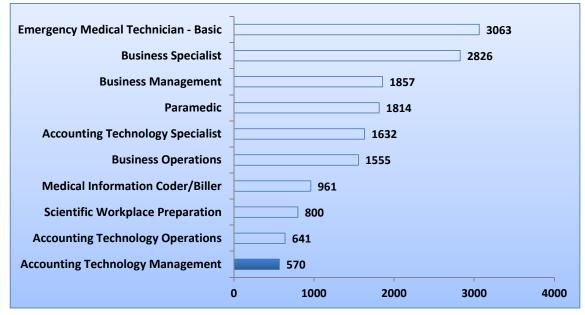
Source: FLDOE data

### TOP TEN FLORIDA COLLEGE ASSOCIATE IN SCIENCE/APPLIED SCIENCE PROGRAM ENROLLMENTS





## TOP TEN FLORIDA COLLEGE CREDIT CERTIFICATE/APPLIED TECHNOLOGY DIPLOMA PROGRAM ENROLLMENTS



Source: FLDOE data

### TOP TEN FLORIDA COLLEGE CAREER CERTIFICATE PROGRAM ENROLLMENTS



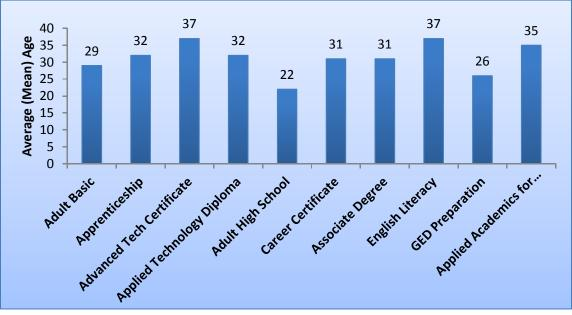


## GENDER AND RACE/ETHNICITY DISTRIBUTION BY FLORIDA COLLEGE WORKFORCE EDUCATION PROGRAM AREA<sup>3</sup>

	Gender		Race/Ethnicity						
Florida College Workforce Education Program Area	Female	Male	African- American	American Indian	Asian	Hispanic	Pacific Islander	White	Two or More
Adult General Education	59%	41%	24%	<1%	3%	43%	<1%	21%	1%
Career Certificate & Apprenticeship	38%	62%	20%	<1%	2%	21%	<1%	50%	1%
College Credit Certificate & Applied Technology Diploma	51%	49%	20%	<1%	3%	23%	<1%	47%	2%
Associate in Science/Applied Science	56%	44%	20%	<1%	3%	24%	<1%	48%	2%
Advanced Technical Certificate	65%	35%	17%	<1%	3%	23%	0%	54%	0%

Source: FLDOE data

## AVERAGE AGE OF STUDENTS BY FLORIDA COLLEGE WORKFORCE EDUCATION PROGRAM AREA



<sup>&</sup>lt;sup>1</sup> Only institutions with reported enrollments in 2014-15 are counted in this section.

<sup>&</sup>lt;sup>2</sup> Students may have been enrolled in more than one program. Because of the duplication, the total enrollment in this chart is larger than the Adult General Education enrollment in the previous chart.

<sup>&</sup>lt;sup>3</sup> Students whose race or gender is not reported in the Florida College Student Database are excluded from percentage calculations.