# Career and Adult Education Summary, 2016-17



#### **DISTRIBUTION OF PROGRAMS**

Districts with workforce education programs - 57

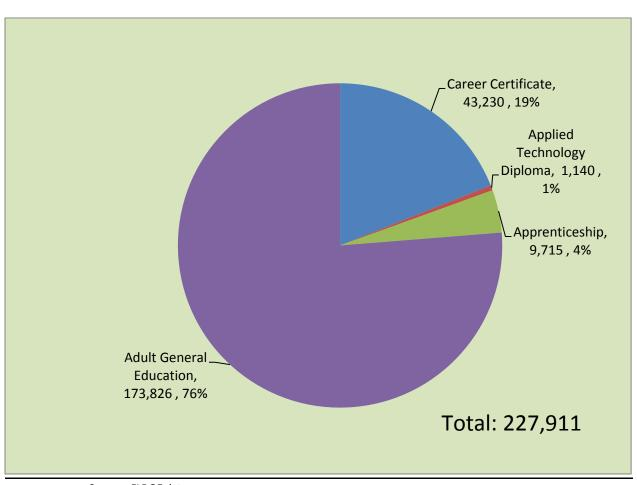
Districts with career certificate programs - 39

Districts with adult general education programs – 56

Districts with apprenticeship programs - 16

Career centers - 49

### STATEWIDE DISTRICT WORKFORCE EDUCATION ENROLLMENT

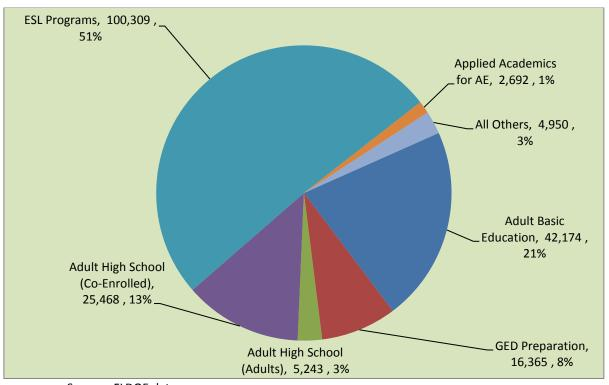


Source: FLDOE data

## Career and Adult Education Summary, 2016-17

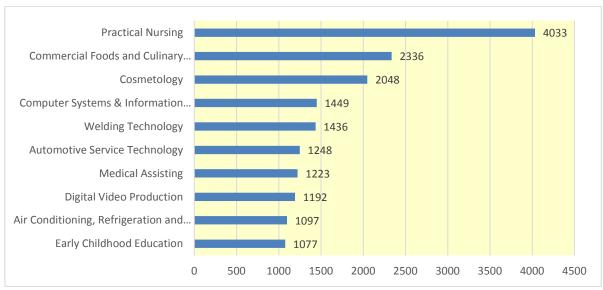


### DISTRICT ADULT GENERAL EDUCATION ENROLLMENT BY PROGRAM<sup>1</sup>



Source: FLDOE data

# TOP TEN DISTRICT POSTSECONDARY CAREER AND TECHNICAL EDUCATION PROGRAM ENROLLMENTS



\*Includes students reported in both the old and new medical assisting program.

Source: FLDOE data

# Career and Adult Education Summary, 2016-17



# GENDER AND RACE/ETHNICITY DISTRIBUTION BY DISTRICT WORKFORCE EDUCATION PROGRAM AREA

	Gender		Race/Ethnicity						
District Workforce Education Program Area	Female	Male	African- American	American Indian	Asian	Hispanic	Multi- racial	Pacific Islander	White
Adult General Education	54.2%	45.8%	25.0%	<1.0%	2.0%	55.2%	1.0%	<1.0%	16.1%
Career Certificate & Applied Technology Diploma	46.7%	53.3%	25.9%	<1.0%	2.0%	30.8%	1.8%	<1.0%	38.9%
Apprenticeship	11.1%	88.9%	21.5%	<1.0%	1.0%	21.5%	1.2%	<1.0%	53.9%

Source: FLDOE data

### DISTRICT POSTSECONDARY CAREER AND TECHNICAL EDUCATION COMPLETIONS

Occupational Completion Points	62,337		
Terminal Occupational Completion Points <sup>ii</sup>	27,581		
Program Completers <sup>iii</sup>	15,867		

Source: FLDOE data

### ADULT GENERAL EDUCATION LEARNING GAINS AND DIPLOMAS

Adult General Education Program Area	Learning Gains (Literacy Completion Points)
Basic Education	19,677
Adult High School (Adult)	10,086
General Educational Development (GED)	10,444
English as a Second Language (ESOL)	34,119
Applied Academics for Adult Education	608
Total	74,934

Source: FLDOE data

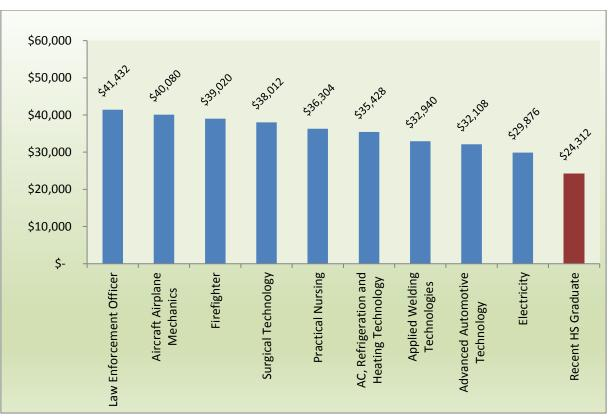
# Career and Adult Education Summary, 2016-17



#### **EMPLOYMENT OUTCOMES**

- Estimated initial fulltime annual earnings of a 2015-16 district certificate terminal OCP earners was \$34,456
- 68% of district certificate completers in 2015-16 were employed in fall 2016

# FALL 2016 AVERAGE INITIAL ANNUAL EARNINGS OF DISTRICT CAREER CERTIFICATE COMPLETERS IN SELECT PROGRAMS LINKED TO OCCUPATIONS ON THE STATEWIDE DEMAND OCCUPATIONS LIST



Source: Florida Education & Training Placement Information Program Outcomes Reports

<sup>&</sup>lt;sup>1</sup>Students may have been enrolled in more than one program. Because of the duplication, the total enrollment in this chart is larger than the adult general education enrollment in the previous chart.

<sup>&</sup>quot;Terminal Occupational Completion Points are exit points in a program from which students may exit with skills sufficient to prepare them for a specific occupation.

Frogram completers are students who have completed all of the Occupational Completion Points in a certificate program and met applicable basic skills requirements.